

Please be informed that the data shown in this PDF Document is generated from our Online Catalog. Please find the complete data in the user's documentation. Our General Terms of Use for Downloads are valid (http://phoenixcontact.com/download)



Sensor/actuator box, application: Standard, connection method: QUICKON, 0.14 mm² ... 0.34 mm², number of slots: 8, number of positions: 3, slot assignment: single, status display: yes, pnp; master cable connection: Fixed connection 180°, PUR/PVC, cable length: 10 m, shielding: no

Your advantages

- Flexible, distributed bundling of signals in one master cable
- Convenient: increased machine availability thanks to quick and easy diagnostics
- Innovative and time-saving assembly with insulation displacement connection

RoHS

Key Commercial Data

| Packing unit | 1 pc |
|--------------------------------------|-----------------|
| GTIN | 4 046356 142960 |
| GTIN | 4046356142960 |
| Weight per Piece (excluding packing) | 1,404.700 g |
| Custom tariff number | 85444290 |
| Country of origin | Poland |

Technical data

General

| Rated voltage | 24 V DC |
|--|---------|
| Max. operating voltage U _{max} | 30 V DC |
| Current carrying capacity per I/O signal | 2 A |
| Current carrying capacity per slot | 4 A |
| Total rated current | 12 A |
| Number of positions | 3 |

11/07/2019 Page 1 / 13



Technical data

General

| Number of slots | 8 |
|--|---|
| Flammability rating according to UL 94 | V0 |
| Sensor/actuator connection system | QUICKON |
| Note | NOTE: Observe the permissible bending radii when laying conductors, since the degree of protection may be put in jeopardy if the bending forces are too high. Alleviate mechanical loads upstream of the connector, e.g. by using cable ties. |
| | Unused slots are to be sealed off prior to commissioning. Suitable sealing elements are to be found under "Accessories". |

Ambient conditions

| Degree of protection | IP65 |
|---------------------------------|---|
| | IP67 |
| | IP69K |
| Ambient temperature (operation) | -30 °C 80 °C |
| | -40 °C 90 °C (for fixed installation) |
| | -5 °C 80 °C (for flexible installation) |

Local diagnostics function

| Local diagnostics | Supply voltage Green LED |
|-------------------|-------------------------------|
| | Status display I/O Yellow LED |

Master cable connection data

| Connection method | Fixed connection |
|--|------------------|
| Length of cable | 10 m |
| Tightening torque of mounting screw for fixing the housing | 0.5 Nm |

Conductor data

| Structure of individual litz in acc. with VDE 0295 / smallest wire diameter | Class 2-6 |
|---|----------------------|
| Wire insulation material | PVC / PE / PP |
| Wire diameter including insulation | 0.7 mm 1.3 mm |
| Minimum external conductor diameter | 3.5 mm |
| Maximum external conductor diameter | 6 mm |
| Tightening torque, union nut | 2 Nm |
| Wrench size, union nut | 13 mm |
| Conductor cross section flexible min. | 0.14 mm ² |
| Conductor cross section flexible max. | 0.34 mm ² |
| Conductor cross section AWG min. | 26 |
| Conductor cross section AWG max. | 22 |

Insulation material



Technical data

Insulation material

| Housing material | РВТ |
|-------------------------------|--------------|
| Material of the moulding mass | PUR |
| Contact material | Steel/copper |
| Contact surface material | Sn |
| Contact carrier material | PA 6.6 |

Pin assignment

| Slot/position = Wire color or connection | 1 / 4 (A) = WH | |
|--|-----------------------|--|
| | 2 / 4 (A) = GN | |
| | 3 / 4 (A) = YE | |
| | 4 / 4 (A) = GY | |
| | 5 / 4 (A) = PK | |
| | 6 / 4 (A) = RD | |
| | 7 / 4 (A) = BK | |
| | 8 / 4 (A) = VT | |
| | 1-8 / 1 (+ 24 V) = BN | |
| | 1-8 / 3 (0 V) = BU | |

Standards and Regulations

| Connection in acc. with standard | CUL |
|--|-----|
| Flammability rating according to UL 94 | V0 |

Cable

| Cable type | PUR/PVC black |
|-------------------------------------|---|
| Cable type (abbreviation) | PUR |
| Cable abbreviation | LiYY11Y-HF |
| UL AWM style | 20549 |
| Conductor cross section | 8x 0.34 mm² (Signal line) |
| | 2x 0.75 mm ² (power line) |
| AWG signal line | 22 |
| AWG power supply | 18 |
| Conductor structure signal line | 19x 0.15 mm |
| Conductor structure, voltage supply | 42x 0.15 mm |
| Core diameter including insulation | 1.3 mm ±0.1 mm (Signal line) |
| | 1.8 mm ±0.1 mm (power line) |
| Wire colors | brown, blue, white, green, yellow, gray, pink, red, black, violet |
| Overall twist | Wires twisted in layers |
| External sheath, color | black RAL 9005 |
| Inner sheath thickness | ≥ 0.15 mm |

11/07/2019 Page 3 / 13



Technical data

Cable

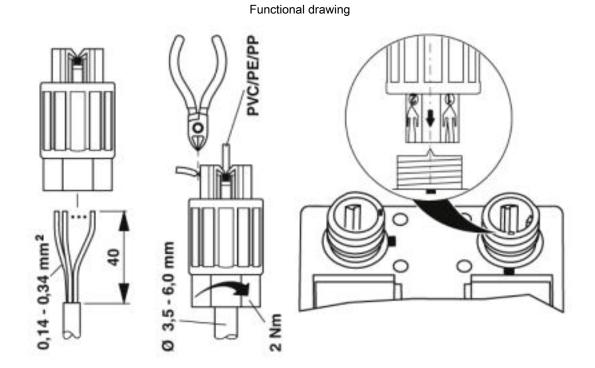
| Outer sheath thickness | ≥ 0.38 mm |
|---|--|
| External cable diameter D | 7.9 mm ±0.2 mm |
| Minimum bending radius, fixed installation | 7.5 x D |
| Minimum bending radius, flexible installation | 10 x D |
| Number of bending cycles | 1500000 |
| Bending radius | 79 mm |
| Traversing path | 2 m |
| Traversing rate | 2 m/s |
| Cable weight | 92 kg/km |
| Outer sheath, material | PUR |
| Material, inner sheath | PVC |
| Material conductor insulation | PVC |
| Conductor material | Bare Cu litz wires |
| Nominal voltage, cable | 300 V |
| Test voltage, cable | 2000 V |
| Special properties | Silicone-free |
| Flame resistance | DIN EN 50265 |
| Resistance to oil | according to VDE 0472 Part 803 |
| Other resistance | Highly resistant to acids, alkaline solutions and solvents |
| Ambient temperature (operation) | -40 °C 90 °C (cable, fixed installation) |
| | -5 °C 80 °C (cable, flexible installation) |

Environmental Product Compliance

| China RoHS | Environmentally Friendly Use Period = 50 | |
|------------|---|--|
| | For details about hazardous substances go to tab "Downloads", Category "Manufacturer's declaration" | |

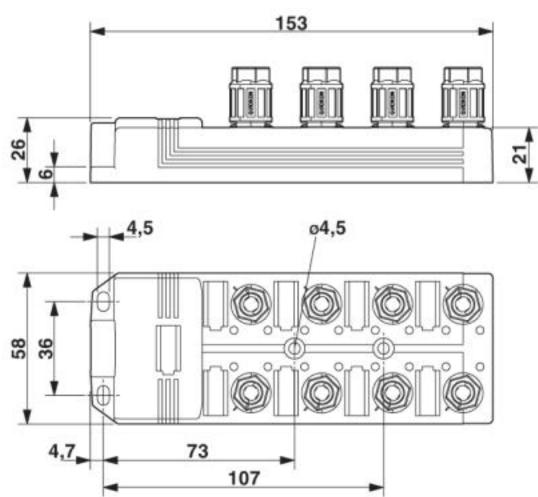
Drawings





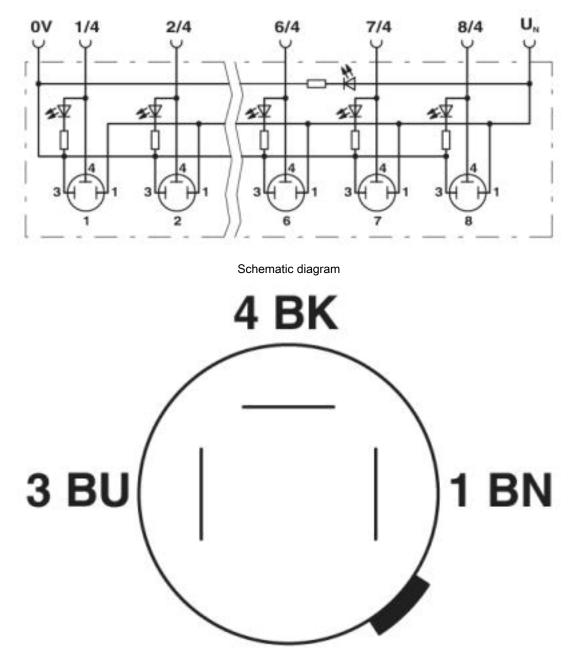
11/07/2019 Page 5 / 13





Dimensional drawing





Circuit diagram

QUICKON connection, 4-pos.



Cable cross section



PUR/PVC black [PUR]

Classifications

eCl@ss

| eCl@ss 4.0 | 27140800 |
|------------|----------|
| eCl@ss 4.1 | 27140800 |
| eCl@ss 5.0 | 27143400 |
| eCl@ss 5.1 | 27250300 |
| eCl@ss 6.0 | 27279200 |
| eCl@ss 7.0 | 27279219 |
| eCl@ss 8.0 | 27279219 |

11/07/2019 Page 8 / 13



Classifications

eCl@ss

| eCl@ss 9.0 | 27440108 |
|------------|----------|
| | |

ETIM

| ETIM 3.0 | EC001856 |
|----------|----------|
| ETIM 4.0 | EC002585 |
| ETIM 5.0 | EC002585 |
| ETIM 6.0 | EC002585 |
| ETIM 7.0 | EC002585 |

UNSPSC

| UNSPSC 6.01 | 31261501 |
|---------------|----------|
| UNSPSC 7.0901 | 31261501 |
| UNSPSC 11 | 31261501 |
| UNSPSC 12.01 | 31261501 |
| UNSPSC 13.2 | 31251501 |

Approvals

Approvals

Approvals

UL Recognized / cUL Recognized / EAC / cULus Recognized

Ex Approvals

Г

Approval details

| UL Recogn | ized | AL htt | http://database.ul.com/cgi-bin/XYV/template/LISEXT/1FRAME/index.htm | | FILE E 118976 |
|-----------------|------|--------|---|------|---------------|
| | | | | | |
| Nominal voltage | JN | | | 24 V | |

٦



Approvals

| cUL Recognized | http://database.ul.com/cgi-bin/XYV/template/LISEXT/1FRAME/index.htm | | FILE E 118976 |
|--|--|------|---------------|
| Nominal voltage UN | | 24 V | |
| EAC | EAC | | EAC-Zulassung |
| cULus Recognized | c AL us | | |
| Accessories | | | |
| Accessories | | | |
| Device marking | | | |
| Snap-in markers - UC-EM (17,5X9) - 0827490 | | | |
| FILID | Snap-in markers, Sheet, white, unlabeled, can be labeled with: BLUEMARK ID, BLUEMARK ID COLOR, BLUEMARK CLED, BLUEMARK LED, CMS-P1-PLOTTER, PLOTMARK, mounting type: snapped into marker carrier, lettering field size: 17.5 x 9 mm, Number of individual labels: 20 | | |

Snap-in markers - UCT-EM (17,5X9) - 0801491



Snap-in markers, Sheet, white, unlabeled, can be labeled with: TOPMARK NEO, TOPMARK LASER, BLUEMARK ID COLOR, BLUEMARK ID, BLUEMARK CLED, THERMOMARK PRIME, THERMOMARK CARD 2.0, THERMOMARK CARD, mounting type: snapped into marker carrier, lettering field size: 17.5 x 9 mm, Number of individual labels: 24

Snap-in markers - UC-EM (17,5X9) YE - 0827494



Snap-in markers, Sheet, yellow, unlabeled, can be labeled with: BLUEMARK ID COLOR, BLUEMARK ID, BLUEMARK CLED, PLOTMARK, CMS-P1-PLOTTER, mounting type: snapped into marker carrier, lettering field size: 17.5 x 9 mm, Number of individual labels: 20



Accessories

Snap-in markers - UCT-EM (17,5X9) YE - 0801492



Snap-in markers, Sheet, yellow, unlabeled, can be labeled with: TOPMARK NEO, TOPMARK LASER, BLUEMARK ID COLOR, BLUEMARK ID, BLUEMARK CLED, THERMOMARK PRIME, THERMOMARK CARD 2.0, THERMOMARK CARD, mounting type: snapped into marker carrier, lettering field size: 17.5 x 9 mm, Number of individual labels: 24

Labeled device marker

Snap-in markers - UC-EM (17,5X9) CUS - 0828238



Snap-in markers, can be ordered: by sheet, white, labeled according to customer specifications, mounting type: snapped into marker carrier, lettering field size: 17.5 x 9 mm, Number of individual labels: 20

Snap-in markers - UCT-EM (17,5X9) CUS - 0801575



UniCard sheet, for labeling devices from other manufacturers, for overview table see download area, labeled according to customer specifications

Snap-in markers - UC-EM (17,5X9) YE CUS - 0828239



Snap-in markers, can be ordered: by sheet, yellow, labeled according to customer specifications, mounting type: snapped into marker carrier, lettering field size: 17.5 x 9 mm, Number of individual labels: 20

Snap-in markers - UCT-EM (17,5X9) YE CUS - 0801576



UniCard sheet, for labeling devices from other manufacturers, for overview table see download area, labeled according to customer specifications



Accessories

Mounting rail adapter

DIN rail adapter - UTA 136 - 2853996

Universal DIN rail adapter, for screwing on switchgear



Pressure nut

Connector - QO-SET - 1548626



QUICKON set for replacement purposes, consisting of splice ring, pressure nut and line seal

Protective cap

Filler plugs - Q-PROT 9/11 - 1670235



Closing cap for Pg9/Pg11 to close unoccupied connections

Screwdriver tools

Adapter insert - TSD-M SAC-BIT ADAPTER - 1212600

Adapter bit for TSD-M...torque tools, E6.3-1/4" drive with 4 mm hexagon to accommodate SAC bits

11/07/2019 Page 12 / 13



Accessories

Tool - SAC BIT QUICKON-W13 - 1212033



Nut for assembling pressure nuts with 13 mm wrench size, for 4 mm hexagonal drive

Torque tool

Torque screwdriver - TSD 20 SAC - 1212020



Torque screwdriver, with preset torque of 2.0 Nm and 4 mm hexagonal drive for the pressure nut of the fast connection

Torque screwdriver - TSD-M 3NM - 1212225



Torque screw driver, accuracy as per EN ISO 6789 standard, adjustable from 1.2 - 3 Nm

Phoenix Contact 2019 © - all rights reserved http://www.phoenixcontact.com