

Please be informed that the data shown in this PDF Document is generated from our Online Catalog. Please find the complete data in the user's documentation. Our General Terms of Use for Downloads are valid (http://phoenixcontact.com/download)



Sensor/Actuator cable, 3-position, PUR halogen-free, black-gray RAL 7021, Plug straight M12 SPEEDCON, Acoded, on Valve connector B (10 mm), with 1 LED, connected with Z diode, Cable length: 3 m

Why buy this product

- Mobust valve connector with Zener diode as protective circuit
- Save time, thanks to installation with SPEEDCON fast locking system
- ☑ Convenient: increased machine availability thanks to quick and easy diagnostics



Key Commercial Data

Packing unit	1 STK
GTIN	4 046356 413633
GTIN	4046356413633
Weight per Piece (excluding packing)	100.000 g
Custom tariff number	85444290
Country of origin	Poland

Technical data

Dimensions

Length of cable	3 m
-----------------	-----

Ambient conditions

	Ambient temperature (operation)	-25 °C 90 °C (Plug / socket)
ĺ		-20 °C 85 °C (valve plug)



Technical data

Ambient conditions

Degree of protection	IP65
	IP67

General

Rated current at 40°C	4 A
Rated voltage	24 V
Number of positions	3
Insulation resistance	≥ 100 MΩ
Coding	A - standard
Standards/regulations	M12 connector IEC 61076-2-101
	Valve connector EN 175301-803
Status display	1 LED
Protective circuit/component	Z diode
Overvoltage category	III
Degree of pollution	3
Insertion/withdrawal cycles	≥ 100 (M12 connector)
Torque	0.4 Nm (M12 connector)
	0.6 Nm (Valve connector)

Material

Flammability rating according to UL 94	НВ
Contact material	CuSn
Contact surface material	Ni/Au
Contact carrier material	TPU GF
Material of grip body	TPU
Valve plug contact material	CuSn
Valve plug contact surface material	Sn
Valve plug contact insert material	PA 66
Material housing valve plug	TPU
Material, knurls	Zinc die-cast, nickel-plated
Sealing material	TPU (Seal molded)

Standards and Regulations

Standard designation	M12 connector
Standards/regulations	IEC 61076-2-101
Standard designation	Valve connector
Standards/regulations	EN 175301-803
Flammability rating according to UL 94	НВ



Technical data

Cable

Cable type	PUR halogen-free black	
Cable type (abbreviation)	PUR	
Cable abbreviation	Li9Y11Y-HF	
UL AWM style	20549	
Conductor cross section	3x 0.5 mm ²	
AWG signal line	20	
Conductor structure signal line	28x 0.15 mm	
Core diameter including insulation	1.5 mm ±0.05 mm (Signal line)	
Wire colors	black 1, black 2, green/yellow	
Overall twist	3 wires, twisted	
External sheath, color	black-gray RAL 7021	
External cable diameter D	4.5 mm ±0.2 mm	
Smallest bending radius, fixed installation	22.5 mm	
Number of bending cycles	15000000	
Bending radius	50 mm	
Traversing path	0.9 m	
Traversing rate	5 m/s	
Acceleration	30 m/s²	
Outer sheath, material	PUR	
Material conductor insulation	PP	
Conductor material	Bare Cu litz wires	
Insulation resistance	min. 20 MΩ*km	
Conductor resistance	39 Ω/km (at 20 °C)	
Nominal voltage, cable	≤ 300 V	
Test voltage, cable	≥ 1200 V	
Flame resistance	According to DIN VDE 0482	
	According to DIN EN 50265-2-1	
Halogen-free	in accordance with DIN VDE 0472 part 815	
Other resistance	largely oil-resistant	
	partly UV-resistant in accordance with DIN EN ISO 4892-2-A	
Ambient temperature (operation)	-40 °C 80 °C (cable, fixed installation)	
	-20 °C 80 °C (cable, flexible installation)	

Drawings



Schematic diagram



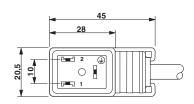
Pin assignment M12 plug, 3-pos., valve connector

Cable cross section



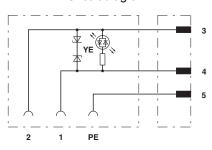
PUR halogen-free black [PUR]

Dimensional drawing



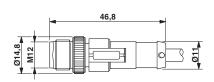
Valve connector, type B

Circuit diagram

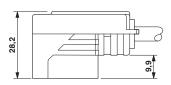


Contact assignment of M12 plug and valve connector

Dimensional drawing



Dimensional drawing



Valve connector, type B, side view

M12 x 1 plug, straight

Approvals

Approvals

Approvals

EAC / CSAus

Ex Approvals



Approvals

Approval details

EAC EAC-Zulassung			
-------------------	--	--	--

CSAus http://www.csagroup.org/services/testing-and-certification/certified-product-listing/ 13631	
Nominal current IN	4 A
Nominal voltage UN	24 V

Phoenix Contact 2016 © - all rights reserved http://www.phoenixcontact.com