Castors



Offers a grey 'non-marking' rubber tyre on a black nylon centre including thread guards

The wheels can be fitted in the following

Top plate swivel, fixed and swivel with foot

Threaded stem swivel and threaded stem with

which is available with plain bore

castor housings:

foot brake

37 4101, 37 4102, 37 4103 and 37 4104



37 5101



37 5102

Features:



and 37 8103



37 8101, 37 8102





37 6101, 37 6102, 37 5104 37 6103 and 37 6104



37 9101, 37 9102, 37 9103 and 37 9104



Recommended Uses:

This wheel type is recommended for light duty applications

Specifications:

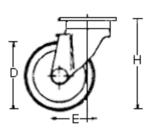
In accordance with ISO 2175. Defines castor and / or wheel application appropriate with environmental conditions-load, speed of use, temperature, floor condition and cycle time

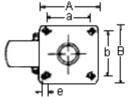
Type: Plain bearing bore

Castors

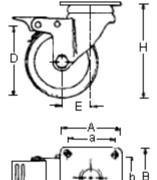


37 4101, 37 4102, 37 4103 and 37 4104

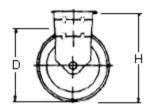


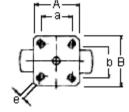


37 8101, 37 81032 and 37 8103

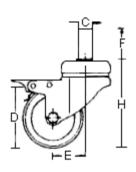


37 5101, 37 5102 and 37 5104



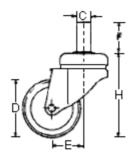


37 9101, 37 9102, 37 9103 and 37 9104





37 6101, 37 6102, 37 6103 and 37 6104





Dimensions : Millimetres

Specification Table

Description	Wheel Diameter (D)	Thread Width (b)	Overall Height (H)	Plate Dimensions (A × B)	Hole Spacing (a × b)	Hole Width (e)	Offset (E)	Carrying Capacity (kg)	Part Number
Castor, Apparatus, Swivel Top	50	20	68	55 × 55	40 × 40		25	35	37 4101
Castor, Apparatus, Swivel Top	60	24	85		45 × 45	6	21	50	37 4102
Castor, Apparatus, Swivel Top	80		106	60 × 60		0	25	- 55	37 4103
Castor, Apparatus, Swivel Top	100		121				32		37 4104

Dimensions : Millimetres





Castors



Description	Wheel Diameter (D)	Thread Width (b)	Overall Height (H)	Plate Dimensions (A × B)	Hole Spacing (a × b)	Hole Width (e)	Offset (E)	Carrying Capacity (kg)	Part Number
Castor, Apparatus, Fixed Top	50	20	68	55 × 55	40 × 40			35	37 5101
Castor, Apparatus, Fixed Top	60	24	85	- 60 × 60	45 × 45	6	-	50	37 5102
Castor, Apparatus, Fixed Top	100	24	121					55	37 5104

Description	Wheel Diameter (D)	Thread Width (b)	Overall Height (H)	Stem Diameter (C)	Stem Length (F)	Plate Diameter (C)	Offset (E)	Carrying Capacity (kg)	Part Number
Castor, Apparatus, Swivel*	50	20	66	8 m	15	35	25	35	37 6101
Castor, Apparatus, Swivel*	60	24	83	12 m	25	41	21	50	37 6102
Castor, Apparatus, Swivel*	80		104				25	- 55	37 6103
Castor, Apparatus, Swivel*	100		121				32		37 6104

^{*}Threaded stem swivel castor

Description	Wheel Diameter (D)		Overall Height (H)	Plate Dimensions (A × B)	Hole Spacing (a × b)	Hole Width (e)	Offset (E)	Pedal Length	Carrying Capacity (kg	Part Number
Castor, Apparatus, Swivel Top**	50	20	68	55 × 55	40 × 40		25	76	35	37 8101
Castor, Apparatus, Swivel Top**	60	24	85	60 × 60	45 × 45	6	21	84	50	37 8102
Castor, Apparatus, Swivel Top**	80	24	106	00 ^ 00			25	91	55	37 8103

^{**}Swivel castor with foot brake

Description	Wheel Diameter (D)		Overall Height (H)	Stem Diameter (C)	Stem Length (F)	Plate Diameter (C)	Offset (E)	Pedal Length	Carrying Capacity (kg)	Part Number
Castor, Apparatus, Swivel***	50	20	66	8 m	15	35	25	76	35	37 9101
Castor, Apparatus, Swivel***	60		83				21	84	50	37 9102
Castor, Apparatus, Swivel***	80	24	104	12 m	25	41	25	91	55	37 9103
Castor, Apparatus, Swivel***	100		124				32	95	J5	37 9104

^{***}Threaded stem castor with foot brake

Dimensions : Millimetres

Important Notice: This data sheet and its contents (the "Information") belong to the members of the Premier Farnell group of companies (the "Group") or are licensed to it. No licence is granted for the use of it other than for information purposes in connection with the products to which it relates. No licence of any intellectual property rights is granted. The Information is subject to change without notice and replaces all data sheets previously supplied. The Information supplied is believed to be accurate but the Group assumes no responsibility for its accuracy or completeness, any error in or omission from it or for any use made of it. Users of this data sheet should check for themselves the Information and the suitability of the products for their purpose and not make any assumptions based on information included or omitted. Liability for loss or damage resulting from any reliance on the Information or use of it (including liability resulting from negligence or where the Group was aware of the possibility of such loss or damage arising) is excluded. This will not operate to limit or restrict the Group's liability for death or personal injury resulting from its negligence. DURATOOL is the registered trademark of the Group. © Premier Farnell plc 2012.

www.element14.com www.farnell.com www.newark.com www.cpc.co.uk www.mcmelectronics.com

