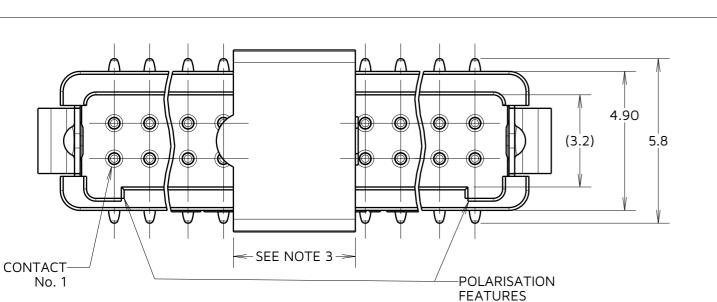
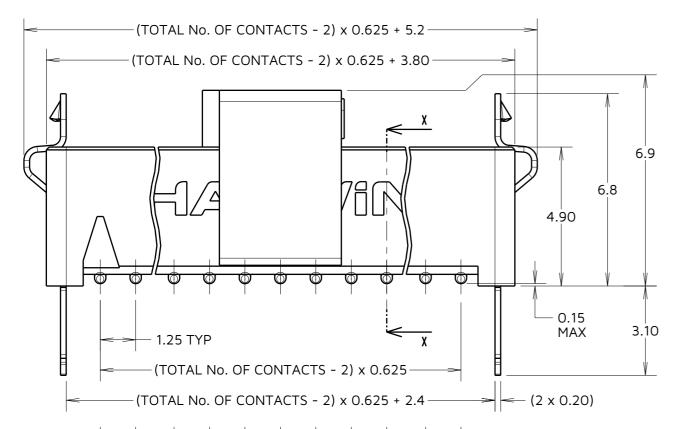
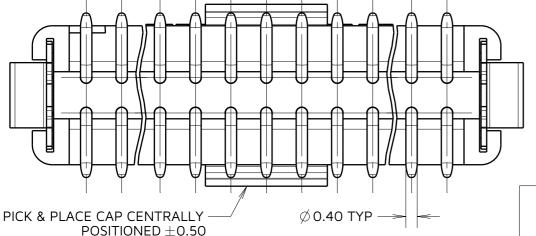
# **Customer Information Sheet**







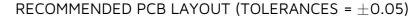
IF IN DOUBT - ASK

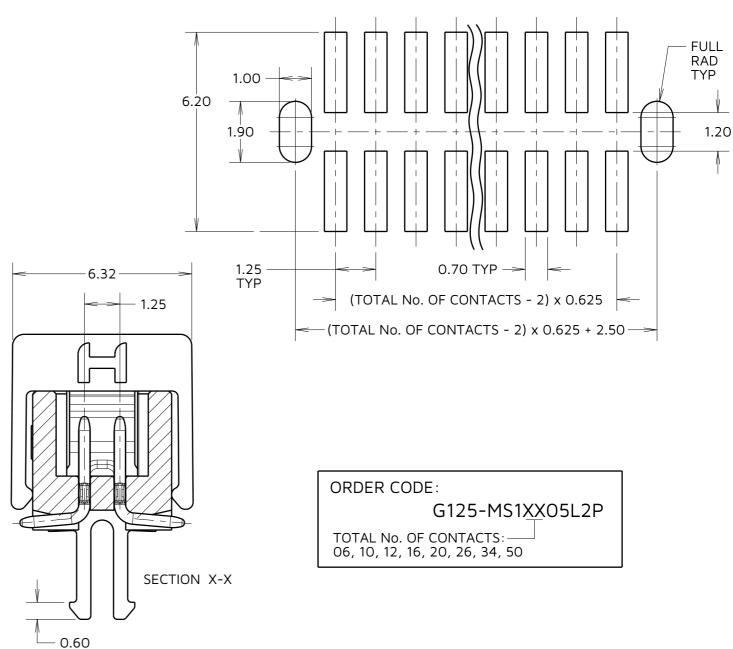
c)

NOT TO SCALE

THIRD ANGLE PROJECTION

ALL DIMENSIONS IN mm





### CONNECTOR DETAILS AND PCB LAYOUT ONLY. SEE SHEET 5 FOR TAPE STRIP DETAILS.

#### NOTES:

- 1. FOR COMPLETE SPECIFICATION, SEE COMPONENT SPECIFICATION C125XX (LATEST ISSUE).
- 2. CO-PLANARITY OF SMT TAILS NOT TO EXCEED 0.10mm. RECOMMENDED SOLDER PASTE THICKNESS = 0.125mm MIN.
- 3. PICK AND PLACE CAP LENGTH = 4.3mm ON ALL PART NUMBERS EXCEPT G125-MS10605L2P ON THIS PART LENGTH = 3.3mm.

RTP	8	27.04.23	32488		
NAME	ISS.	DATE	CN/CO		
APPROVED: R.PORTLOCK					
CHECK	ED:	M.RUDKIN			
DRAWI	٧:	S.FLOWER			
ASSEMBLY DRG:					

www.harwin.com

TOLERANCES X. =  $\pm 1$ mm X.X =  $\pm 0.50$ mm X.XX =  $\pm 0.20$ mm

 $X.XXX = \pm 0.25$  This is a second of the contract of the cont

THIS DRAWING AND ANY
INFORMATION OR DESCRIPTIVE
MATTER SET OUT HEREON ARE
CONFIDENTIAL AND COPYRIGHT
PROPERTY OF THE HARWIN GROU
AND MUST NOT BE DISCLOSED,

PROPERTY OF THE HARWIN GROUP AND MUST NOT BE DISCLOSED, LOANED, COPIED OR USED FOR MANUFACTURING, TENDERING OR FOR ANY OTHER PURPOSE WITHOUT THEIR

WRITTEN PERMISSION.

MATERIAL:

SEE NOTE 1

TITLE

1.25mm GECKO MALE VERTICAL SMT CONNECTORS IN TAPE

DRAWING NUMBER:

G125-MS1XX05L2P

SHT 4 OF

## **Customer Information Sheet**

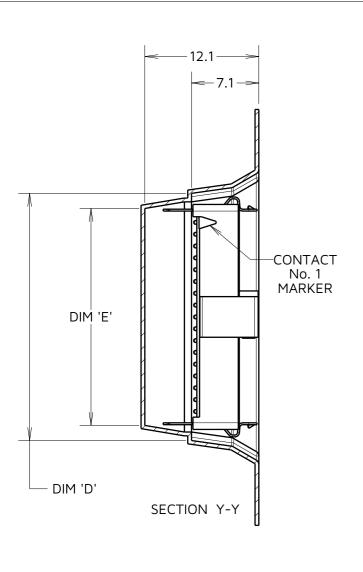
IF IN DOUBT - ASK

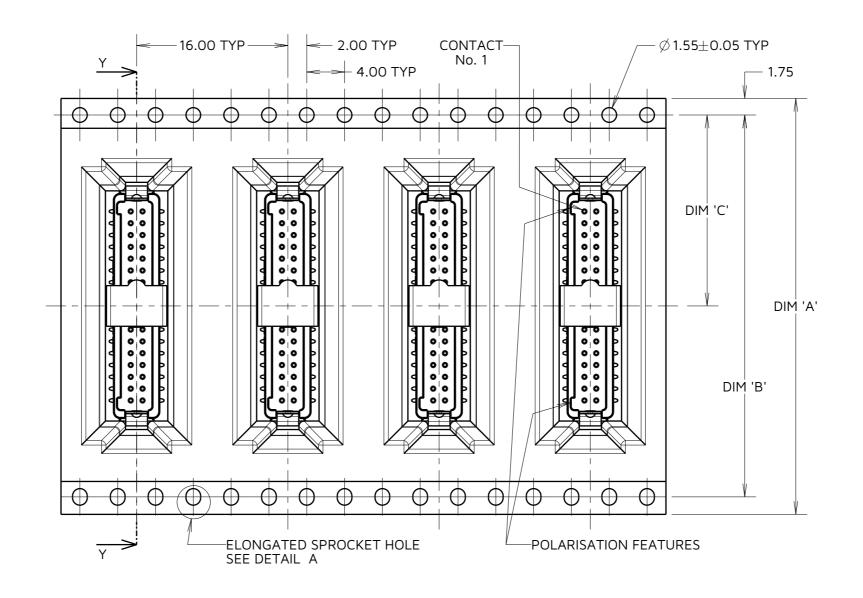
<u>c)</u>

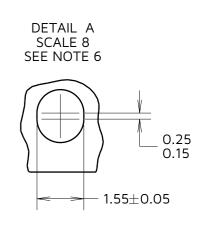
OT TO SCALE

THIRD ANGLE PROJECTION

ALL DIMENSIONS IN mm



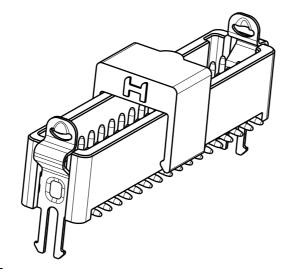




### ORDER CODE:

G125-MS1XX05L2P

TOTAL No. OF CONTACTS: — 06, 10, 12, 16, 20, 26, 34, 50



PART No.	DIM 'A'	DIM 'B'	DIM 'C'	DIM 'D'	DIM 'E'
G125-MS10605L2P	24 0   0 2	NO ELONGATED HOLE	11.50	(8.7)	(5.5)
G125-MS11005L2P	24.0±0.3			(11.2)	(8.0)
G125-MS11205L2P	32.01.0.3	28.40	14.20	(12.4)	(9.2)
G125-MS11605L2P	32.0±0.3			(14.9)	(11.7)
G125-MS12005L2P		40.40	20.2±0.15	(17.4)	(14.2)
G125-MS12605L2P	44.0±0.3			(21.2)	(18.0)
G125-MS13405L2P				(26.2)	(23.0)
G125-MS15005L2P	56.0±0.3	52.40	26.2±0.15	(36.2)	(33.0)

RTP	8	27.04.23	32488			
NAME	ISS.	DATE	CN/CO			
APPROVED: R.PORTLOCK						
CHECKED: M.RUDKIN						
DRAWI	۷:	S.FLOWER				
ASSEMBLY DRG:						

#### NOTES

- 1. COMPONENTS ARE ORIENTED IN TAPE POCKETS AS SHOWN.
- 2. COMPONENTS ARE SUPPLIED IN STRIPS OF TAPE. SUPPLIED QUANTITY MAY CONSIST OF MORE THAN ONE STRIP. STRIP LENGTH MAY VARY.
- 3. LARGE QUANTITIES MAY BE SHIPPED ON A REEL AND MAY NOT HAVE A LEADER.
- 4. FOR PARTS ON REEL SUITABLE FOR AUTOMATIC MACHINE PLACEMENT PLEASE ORDER: G125-MS1XX05L2R.
- 5. COMPONENTS ARE ORIENTATED IN TAPE POCKETS SO THAT THE POLARISING FEATURES ARE FACING AWAY FROM THE FREE END.
- 6. ELONGATED SPROCKET HOLE NOT PRESENT ON 06 & 10 POSITIONS.



www.harwin.com

X. = ±1mm X.X = ±0.50mm X.XX = ±0.20mm X.XXX = ±0.01mm

**TOLERANCES** 

 $X.XX = \pm 0.201$  M/AI ANGLES =  $\pm 5^{\circ}$  UNLESS STATED

THIS DRAWING AND ANY
INFORMATION OR DESCRIPTIVE
MATTER SET OUT HEREON ARE
CONFIDENTIAL AND COPYRIGHT
PROPERTY OF THE HARWIN GROUP
AND MUST NOT BE DISCLOSED,
LOANED, COPIED OR USED FOR
MANUFACTURING, TENDERING OR FOR
ANY OTHER PURPOSE WITHOUT THEIR

WRITTEN PERMISSION.

MATERIAL:

SEE SHEET 4

1.25mm GECKO MALE VERTICAL
SMT CONNECTORS IN TAPE

DRAWING NUMBER:

G125-MS1XX05L2P