


XLamp® XP-G2 LEDs



XP-G2 Standard LED



XP-G2 High Efficacy LED

PRODUCT DESCRIPTION

The original XLamp® XP-G2 LED pioneered a broad set of LED applications for the industry, including outdoor and area lighting, and has since served as a preferred choice by manufacturers that require advanced output, efficacy and optical control. The compact and proven 3.45-mm XP platform has an excellent ecosystem of optics and system solutions available, enabling lighting manufacturers to simplify their design process and shorten time to market.

XP-G2 LEDs are now available in two different White versions: Standard and High Efficacy (HE). XP-G2 Standard is the same breakthrough product that enabled a broad set of new LED applications for ceramic high-power LEDs.

The new High Efficacy version extends this legacy with a drop-in upgrade for existing designs optimized around XP-G2 LEDs. XP-G2 HE LEDs leverage Cree LED's latest high-power chip technology to deliver 25 percent more light output via a higher maximum current of 2000 mA and higher efficacy.

FEATURES

- Available in white, outdoor white and 80-, 85- and 90-CRI white
- · ANSI-compatible chromaticity bins
- · Broadcast color option at 5700 K
- · Binned at 85 °C
- · Maximum drive current: Standard: 1500 mA, HE: 2000 mA
- · Low thermal resistance: 1.4 °C/W
- Wide viewing angle: Standard: 120°, HE: 125°
- Unlimited floor life at ≤ 30 °C/85% RH
- · Reflow solderable JEDEC J-STD-020C
- · Electrically neutral thermal path
- · RoHS and REACH compliant
- UL® recognized component (E349212)



Cree LED / 4001 E. Hwy. 54, Suite 2000 / Durham, NC 27709 USA / +1.919.313.5330 / www.cree-led.com



TABLE OF CONTENTS

Characteristics	3
Order Codes Suggested for New Designs - High Efficacy	4
Order Codes Suggested for New Designs - Standard	10
Flux Characteristics - Broadcast Order Codes and Bins	14
Relative Spectral Power Distribution	15
Relative Flux vs. Junction Temperature	15
Electrical Characteristics - High Efficacy	16
Electrical Characteristics - Standard	16
Relative Flux vs. Current - High Efficacy	17
Relative Flux vs. Current - Standard	17
Relative Chromaticity vs Current and Temperature - High Efficacy	18
Relative Chromaticity vs Current and Temperature - Standard	19
Typical Spatial Distribution - High Efficacy	20
Typical Spatial Distribution - Standard	20
Thermal Design - High Efficacy	21
Thermal Design - Standard	21
Performance Groups - Luminous Flux	22
Performance Groups - Chromaticity	23
Standard Cool White Kits Plotted on ANSI Standard Chromaticity Regions	26
Standard Warm and Neutral White Kits Plotted on ANSI Standard Chromaticity Regions	28
Standard Chromaticity Kits	30
Bin and Order Code Formats	31
Reflow Soldering Characteristics	32
Notes	33
Mechanical Dimensions	35
Tape and Reel	37
Packaging	39
Appendix - Order Codes Not For New Designs	40



CHARACTERISTICS

Characteristics	Unit	Minimum	Typical	Maximum
Thermal resistance, junction to solder point - High Efficacy	°C/W		1.4	
Thermal resistance, junction to solder point - Standard ^o	°C/W		1.4	
Viewing angle (FWHM) - High Efficacy	degrees		125	
Viewing angle (FWHM) - Standard	degrees		120	
Temperature coefficient of voltage - High Efficacy	mV/°C		-1.3	
Temperature coefficient of voltage - Standard	mV/°C		-1.3	
ESD withstand voltage (HBM per Mil-Std-883D)	V			8000
DC forward current - High Efficacy	mA			2000
DC forward current - Standard	mA			1500
Reverse voltage	V			1
Forward voltage (@ 350 mA, 85 °C) - High Efficacy	V		2.70	2.90
Forward voltage (@ 350 mA, 85 °C) - Standard	V		2.72	3.1
Forward voltage (@ 700 mA, 85 °C) - High Efficacy	V		2.80	
Forward voltage (@ 700 mA, 85 °C) - Standard	V		2.83	
Forward voltage (@ 1000 mA, 85 °C) - High Efficacy	V		2.87	
Forward voltage (@ 1000 mA, 85 °C) - Standard	V		2.90	
Forward voltage (@ 1500 mA, 85 °C) - High Efficacy	V		2.97	
Forward voltage (@ 1500 mA, 85 °C) - Standard	V		3.02	
LED junction temperature	°C			150

Note:

♦ Thermal resistance measurement was performed per the JEDEC JESD51-14 standard. See the Thermal Resistance Measurement application note for more details.



ORDER CODES SUGGESTED FOR NEW DESIGNS - HIGH EFFICACY (T_J = 85 °C)

The following table provides order codes for XLamp High-Efficacy XP-G2 LEDs. For a complete description of the order code nomenclature, please see the Bin and Order Code Formats section (page 31). For definitions of the chromaticity kits, please see the Standard Chromaticity Kits section (page 30).

Chrom	aticity	Minimu	ım Luminous F @ 350 mA	lux (lm)		Order Codes	
Kit	сст	Code	Flux (lm) @ 85 °C	Flux (lm) @ 25 °C*	70 CRI Minimum	80 CRI Minimum	90 CRI Minimum
		S5	172	189	XPGBWT-BE-0000-00MDT		
DT	7000 K	S4	164	180	XPGBWT-BE-0000-00LDT	XPGBWT-HE-0000-00LDT	
DI	7000 K	S3	156	171	XPGBWT-BE-0000-00KDT	XPGBWT-HE-0000-00KDT	
		S2	148	163		XPGBWT-HE-0000-00JDT	
		S6	180	198	XPGBWT-BE-0000-00NE1		
		S5	172	189	XPGBWT-BE-0000-00ME1		
E1	6500 K	S4	164	180	XPGBWT-BE-0000-00LE1	XPGBWT-HE-0000-00LE1	
		S3	156	171	XPGBWT-BE-0000-00KE1	XPGBWT-HE-0000-00KE1	
		S2	148	163		XPGBWT-HE-0000-00JE1	
		S6	180	198	XPGBWT-BE-0000-00N51		
		S5	172	189	XPGBWT-BE-0000-00M51		
		S4	164	180	XPGBWT-BE-0000-00L51	XPGBWT-HE-0000-00L51	
		S3	156	171	XPGBWT-BE-0000-00K51	XPGBWT-HE-0000-00K51	
51	6200 K	S2	148	163		XPGBWT-HE-0000-00J51	
		R5	139	153			XPGBWT-UE-0000-00H51
		R4	130	143			XPGBWT-UE-0000-00G51
		R3	122	134			XPGBWT-UE-0000-00F51
		R2	114	125			

- $\bullet \quad \text{For additional order codes NOT recommended for new designs please see the Appendix section starting on page 40} \ .$
- Cree LED maintains a tolerance of ±7% on flux and power measurements, ±0.005 on chromaticity (CCx, CCy) measurements and a tolerance of ±2 on CRI measurements. See the Measurements section (page 33).
- XP-G2 LED order codes specify only a minimum flux bin and not a maximum. Cree LED may ship reels in flux bins higher than the minimum specified by the order code without advance notice. Shipments will always adhere to the chromaticity bin restrictions specified by the order code.
- * Flux values @ 25 °C are calculated and for reference only.



Chrom	aticity	Minimu	m Luminous F @ 350 mA	lux (lm)		Order Codes	
Kit	сст	Code	Flux (lm) @ 85 °C	Flux (lm) @ 25 °C*	70 CRI Minimum	80 CRI Minimum	90 CRI Minimum
		S6	180	198	XPGBWT-BE-0000-00NDV		
		S5	172	189	XPGBWT-BE-0000-00MDV		
		S4	164	180	XPGBWT-BE-0000-00LDV	XPGBWT-HE-0000-00LDV	
DV	6000 K	S3	156	171	XPGBWT-BE-0000-00KDV	XPGBWT-HE-0000-00KDV	
DV	0000 K	S2	148	163		XPGBWT-HE-0000-00JDV	
		R5	139	153			XPGBWT-UE-0000-00HDV
		R4	130	143			XPGBWT-UE-0000-00GDV
		R3	122	134			XPGBWT-UE-0000-00FDV
		S6	180	198	XPGBWT-BE-0000-00N50		
		S5	172	189	XPGBWT-BE-0000-00M50		
		S4	164	180	XPGBWT-BE-0000-00L50	XPGBWT-HE-0000-00L50	
50	6000 K	S3	156	171	XPGBWT-BE-0000-00K50	XPGBWT-HE-0000-00K50	
50	0000 K	S2	148	163		XPGBWT-HE-0000-00J50	
		R5	139	153			XPGBWT-UE-0000-00H50
		R4	130	143			XPGBWT-UE-0000-00G50
		R3	122	134			XPGBWT-UE-0000-00F50
		S6	180	198	XPGBWT-BE-0000-00NE2		
		S5	172	189	XPGBWT-BE-0000-00ME2		
		S4	164	180	XPGBWT-BE-0000-00LE2	XPGBWT-HE-0000-00LE2	
E2	5700 K	S3	156	171	XPGBWT-BE-0000-00KE2	XPGBWT-HE-0000-00KE2	
EZ	3700 K	S2	148	163		XPGBWT-HE-0000-00JE2	
		R5	139	153			XPGBWT-UE-0000-00HE2
		R4	130	143			XPGBWT-UE-0000-00GE2
		R3	122	134			XPGBWT-UE-0000-00FE2

- $\bullet \quad \text{For additional order codes NOT recommended for new designs please see the Appendix section starting on page 40} \ .$
- Cree LED maintains a tolerance of ±7% on flux and power measurements, ±0.005 on chromaticity (CCx, CCy) measurements and a tolerance of ±2 on CRI measurements. See the Measurements section (page 33).
- XP-G2 LED order codes specify only a minimum flux bin and not a maximum. Cree LED may ship reels in flux bins higher than the minimum specified by the order code without advance notice. Shipments will always adhere to the chromaticity bin restrictions specified by the order code.
- * Flux values @ 25 °C are calculated and for reference only.



Chrom	aticity	Minimu	ım Luminous F @ 350 mA	lux (lm)		Order Codes	
Kit	сст	Code	Flux (lm) @ 85 °C	Flux (lm) @ 25 °C*	70 CRI Minimum	80 CRI Minimum	90 CRI Minimum
		S6	180	198	XPGBWT-BE-0000-00NE3		
		S5	172	189	XPGBWT-BE-0000-00ME3	XPGBWT-HE-0000-00ME3	
		S4	164	180	XPGBWT-BE-0000-00LE3	XPGBWT-HE-0000-00LE3	
F0	5000 1/	S3	156	171	XPGBWT-BE-0000-00KE3	XPGBWT-HE-0000-00KE3	
E3	5000 K	S2	148	163		XPGBWT-HE-0000-00JE3	XPGBWT-UE-0000-00JE3
		R5	139	153			XPGBWT-UE-0000-00HE3
		R4	130	143			XPGBWT-UE-0000-00GE3
		R3	122	134			XPGBWT-UE-0000-00FE3
		S6	180	198	XPGBWT-BE-0000-00NF4		
		S5	172	189	XPGBWT-BE-0000-00MF4	XPGBWT-HE-0000-00MF4	
		S4	164	180	XPGBWT-BE-0000-00LF4	XPGBWT-HE-0000-00LF4	
F4	4750 K	S3	156	171	XPGBWT-BE-0000-00KF4	XPGBWT-HE-0000-00KF4	
F4	4/50 K	S2	148	163		XPGBWT-HE-0000-00JF4	XPGBWT-UE-0000-00JF4
		R5	139	153			XPGBWT-UE-0000-00HF4
		R4	130	143			XPGBWT-UE-0000-00GF4
		R3	122	134			XPGBWT-UE-0000-00FF4
		S6	180	198	XPGBWT-BE-0000-00NE4		
		S5	172	189	XPGBWT-BE-0000-00ME4		
		S4	164	180	XPGBWT-BE-0000-00LE4	XPGBWT-HE-0000-00LE4	
E4	4500 K	S3	156	171	XPGBWT-BE-0000-00KE4	XPGBWT-HE-0000-00KE4	
C4	4300 K	S2	148	163		XPGBWT-HE-0000-00JE4	
		R5	139	153			XPGBWT-UE-0000-00HE4
		R4	130	143			XPGBWT-UE-0000-00GE4
		R3	122	134			XPGBWT-UE-0000-00FE4

- $\bullet \quad \text{For additional order codes NOT recommended for new designs please see the Appendix section starting on page 40} \ .$
- Cree LED maintains a tolerance of ±7% on flux and power measurements, ±0.005 on chromaticity (CCx, CCy) measurements and a tolerance of ±2 on CRI measurements. See the Measurements section (page 33).
- XP-G2 LED order codes specify only a minimum flux bin and not a maximum. Cree LED may ship reels in flux bins higher than the minimum specified by the order code without advance notice. Shipments will always adhere to the chromaticity bin restrictions specified by the order code.
- * Flux values @ 25 °C are calculated and for reference only.



Chrom	naticity	Minimu	ım Luminous F @ 350 mA	lux (lm)		Order Codes	
Kit	сст	Code	Flux (lm) @ 85 °C	Flux (lm) @ 25 °C*	70 CRI Minimum	80 CRI Minimum	90 CRI Minimum
		S6	180	198	XPGBWT-BE-0000-00NF5		
		S5	172	189	XPGBWT-BE-0000-00MF5		
		S4	164	180	XPGBWT-BE-0000-00LF5	XPGBWT-HE-0000-00LF5	
	40501/	S3	156	171	XPGBWT-BE-0000-00KF5	XPGBWT-HE-0000-00KF5	
F5	4250 K	S2	148	163		XPGBWT-HE-0000-00JF5	
		R5	139	153			XPGBWT-UE-0000-00HF5
		R4	130	143			XPGBWT-UE-0000-00GF5
		R3	122	134			XPGBWT-UE-0000-00FF5
		S6	180	198	XPGBWT-BE-0000-00NE5		
		S5	172	189	XPGBWT-BE-0000-00ME5		
		S4	164	180	XPGBWT-BE-0000-00LE5	XPGBWT-HE-0000-00LE5	
	4000.14	S3	156	171	XPGBWT-BE-0000-00KE5	XPGBWT-HE-0000-00KE5	
E5	4000 K	S2	148	163		XPGBWT-HE-0000-00JE5	
		R5	139	153			XPGBWT-UE-0000-00HE5
		R4	130	143			XPGBWT-UE-0000-00GE5
		R3	122	134			XPGBWT-UE-0000-00FE5
		S5	172	189	XPGBWT-BE-0000-00MF6		
		S4	164	180	XPGBWT-BE-0000-00LF6	XPGBWT-HE-0000-00LF6	
		S3	156	171	XPGBWT-BE-0000-00KF6	XPGBWT-HE-0000-00KF6	
F6	3750 K	S2	148	163		XPGBWT-HE-0000-00JF6	
		R5	139	153			XPGBWT-UE-0000-00HF6
		R4	130	143			XPGBWT-UE-0000-00GF6
		R3	122	134			XPGBWT-UE-0000-00FF6

- $\bullet \quad \text{For additional order codes NOT recommended for new designs please see the Appendix section starting on page 40} \ .$
- Cree LED maintains a tolerance of ±7% on flux and power measurements, ±0.005 on chromaticity (CCx, CCy) measurements and a tolerance of ±2 on CRI measurements. See the Measurements section (page 33).
- XP-G2 LED order codes specify only a minimum flux bin and not a maximum. Cree LED may ship reels in flux bins higher than the minimum specified by the order code without advance notice. Shipments will always adhere to the chromaticity bin restrictions specified by the order code.
- * Flux values @ 25 °C are calculated and for reference only.



Chrom	aticity	Minimu	ım Luminous F @ 350 mA	lux (lm)		Order Codes	
Kit	сст	Code	Flux (lm) @ 85 °C	Flux (lm) @ 25 °C*	70 CRI Minimum	80 CRI Minimum	90 CRI Minimum
		S5	172	189	XPGBWT-BE-0000-00ME6		
		S4	164	180	XPGBWT-BE-0000-00LE6	XPGBWT-HE-0000-00LE6	
		S3	156	171	XPGBWT-BE-0000-00KE6	XPGBWT-HE-0000-00KE6	
E6	3500 K	S2	148	163		XPGBWT-HE-0000-00JE6	
		R5	139	153			XPGBWT-UE-0000-00HE6
		R4	130	143			XPGBWT-UE-0000-00GE6
		R3	122	134			XPGBWT-UE-0000-00FE6
		S5	172	189	XPGBWT-BE-0000-00MF7		
		S4	164	180	XPGBWT-BE-0000-00LF7		
		S3	156	171	XPGBWT-BE-0000-00KF7	XPGBWT-HE-0000-00KF7	
F7	3250 K	S2	148	163		XPGBWT-HE-0000-00JF7	
F/	3250 K	R5	139	153		XPGBWT-HE-0000-00HF7	
		R4	130	143			XPGBWT-UE-0000-00GF7
		R3	122	134			XPGBWT-UE-0000-00FF7
		R2	114	125			XPGBWT-UE-0000-00EF7
		S5	172	189	XPGBWT-BE-0000-00ME7		
		S4	164	180	XPGBWT-BE-0000-00LE7		
		S3	156	171	XPGBWT-BE-0000-00KE7	XPGBWT-HE-0000-00KE7	
E7	3000 K	S2	148	163		XPGBWT-HE-0000-00JE7	
E/	3000 K	R5	139	153		XPGBWT-HE-0000-00HE7	
		R4	130	143			XPGBWT-UE-0000-00GE7
		R3	122	134			XPGBWT-UE-0000-00FE7
		R2	114	125			XPGBWT-UE-0000-00EE7

- $\bullet \quad \text{For additional order codes NOT recommended for new designs please see the Appendix section starting on page 40} \ .$
- Cree LED maintains a tolerance of ±7% on flux and power measurements, ±0.005 on chromaticity (CCx, CCy) measurements and a tolerance of ±2 on CRI measurements. See the Measurements section (page 33).
- XP-G2 LED order codes specify only a minimum flux bin and not a maximum. Cree LED may ship reels in flux bins higher than the minimum specified by the order code without advance notice. Shipments will always adhere to the chromaticity bin restrictions specified by the order code.
- * Flux values @ 25 °C are calculated and for reference only.



Chrom	aticity	Minimum Luminous Flux (lm) @ 350 mA			Order Codes			
Kit	сст	Code	Flux (lm) @ 85 °C	Flux (lm) @ 25 °C*	70 CRI Minimum	80 CRI Minimum	90 CRI Minimum	
		S4	164	180	XPGBWT-BE-0000-00LF8			
		S3	156	171	XPGBWT-BE-0000-00KF8			
		S2	148	163		XPGBWT-HE-0000-00JF8		
F8	2850 K	R5	139	153		XPGBWT-HE-0000-00HF8		
		R4	130	143				
		R3	122	134			XPGBWT-UE-0000-00FF8	
		R2	114	125			XPGBWT-UE-0000-00EF8	
		S4	164	180	XPGBWT-BE-0000-00LE8			
		S3	156	171	XPGBWT-BE-0000-00KE8			
		S2	148	163		XPGBWT-HE-0000-00JE8		
E8	2700 K	R5	139	153		XPGBWT-HE-0000-00HE8		
		R4	130	143				
		R3	122	134			XPGBWT-UE-0000-00FE8	
		R2	114	125			XPGBWT-UE-0000-00EE8	

- $\bullet \quad \text{For additional order codes NOT recommended for new designs please see the Appendix section starting on page 40} \ .$
- Cree LED maintains a tolerance of ±7% on flux and power measurements, ±0.005 on chromaticity (CCx, CCy) measurements and a tolerance of ±2 on CRI measurements. See the Measurements section (page 33).
- XP-G2 LED order codes specify only a minimum flux bin and not a maximum. Cree LED may ship reels in flux bins higher than the minimum specified by the order code without advance notice. Shipments will always adhere to the chromaticity bin restrictions specified by the order code.
- * Flux values @ 25 °C are calculated and for reference only.



ORDER CODES SUGGESTED FOR NEW DESIGNS - STANDARD (T_J = 85 °C)

The following table provides order codes for XLamp Standard XP-G2 LEDs. For a complete description of the order code nomenclature, please see the Bin and Order Code Formats section (page 31). For definitions of the chromaticity kits, please see the Standard Chromaticity Kits section (page 30).

Chrom	naticity	Minimur	n Luminous @ 350 mA	Flux (lm)	Order Codes		
Kit	сст	Code	Flux (lm) @ 85 °C	Flux (lm) @ 25 °C*	70 CRI Typical		
		S5	172	189	XPGBWT-L1-0000-00M51		
51	6200 K	S4	164	180	XPGBWT-L1-0000-00L51		
51	0200 K	S3	156	171	XPGBWT-L1-0000-00K51		
		S2	148	163	XPGBWT-L1-0000-00J51		
		S5	172	189	XPGBWT-L1-0000-00M53		
53	6000 K	S4	164	180	XPGBWT-L1-0000-00L53		
55	6000 K	S3	156	171	XPGBWT-L1-0000-00K53		
		S2	148	163	XPGBWT-L1-0000-00J53		
	6200 K	S5	172	189	XPGBWT-L1-0000-00M50		
50		S4	164	180	XPGBWT-L1-0000-00L50		
30		S3	156	171	XPGBWT-L1-0000-00K50		
		S2	148	163	XPGBWT-L1-0000-00J50		
		S5	172	189	XPGBWT-L1-0000-00ME1		
E1	6500 K	S4	164	180	XPGBWT-L1-0000-00LE1		
E1	0300 K	S3	156	171	XPGBWT-L1-0000-00KE1		
		S2	148	163	XPGBWT-L1-0000-00JE1		
		S5	172	189	XPGBWT-L1-0000-00ME2		
E2	5700 K	S4	164	180	XPGBWT-L1-0000-00LE2		
EZ	3700 K	S3	156	171	XPGBWT-L1-0000-00KE2		
		S2	148	163	XPGBWT-L1-0000-00JE2		

- $\bullet \quad \text{For additional order codes NOT recommended for new designs please see the Appendix section starting on page 40} \ .$
- Cree LED maintains a tolerance of ±7% on flux and power measurements, ±0.005 on chromaticity (CCx, CCy) measurements and a tolerance of ±2 on CRI measurements. See the Measurements section (page 33).
- XP-G2 LED order codes specify only a minimum flux bin and not a maximum. Cree LED may ship reels in flux bins higher than the minimum specified by the order code without advance notice. Shipments will always adhere to the chromaticity bin restrictions specified by the order code.
- * Flux values @ 25 °C are calculated and for reference only.



ORDER CODES SUGGESTED FOR NEW DESIGNS - STANDARD (T_J = 85 °C) - CONTINUED

Chror	naticity	Minimur	n Luminous @ 350 mA	Flux (lm)	Order Codes		
Kit	сст	Code	Flux (lm) @ 85 °C	Flux (lm) @25 °C*	70 CRI Typical	80 CRI Minimum	
		S5	172	189	XPGBWT-01-0000-00ME3		
F2	5000 K	S4	164	180	XPGBWT-01-0000-00LE3		
E3	5000 K	S3	156	171	XPGBWT-01-0000-00KE3		
		S2	148	163	XPGBWT-01-0000-00JE3		
		S5	172	189	XPGBWT-01-0000-00MF4		
F4	4750 K	S4	164	180	XPGBWT-01-0000-00LF4		
F4	4/50 K	S3	156	171	XPGBWT-01-0000-00KF4		
		S2	148	163	XPGBWT-01-0000-00JF4		
		S5	172	189	XPGBWT-01-0000-00ME4		
E4	4500 1/	S4	164	180	XPGBWT-01-0000-00LE4		
E4	4500 K	S3	156	171	XPGBWT-01-0000-00KE4		
		S2	148	163	XPGBWT-01-0000-00JE4		
	40501/	S5	172	189	XPGBWT-01-0000-00MF5		
F5		S4	164	180	XPGBWT-01-0000-00LF5		
F5	4250 K	S3	156	171	XPGBWT-01-0000-00KF5		
		S2	148	163	XPGBWT-01-0000-00JF5		
		S5	172	189	XPGBWT-01-0000-00ME5		
		S4	164	180	XPGBWT-01-0000-00LE5		
E5	4000 K	S3	156	171	XPGBWT-01-0000-00KE5	XPGBWT-H1-0000-00KE5	
ED	4000 K	S2	148	163	XPGBWT-01-0000-00JE5	XPGBWT-H1-0000-00JE5	
		R5	139	153		XPGBWT-H1-0000-00HE5	
		R4	130	143		XPGBWT-H1-0000-00GE5	
		S3	156	171		XPGBWT-H1-0000-00KZ5	
7.5	4000.14	S2	148	163		XPGBWT-H1-0000-00JZ5	
Z5	4000 K	R5	139	153		XPGBWT-H1-0000-00HZ5	
		R4	130	143		XPGBWT-H1-0000-00GZ5	

- $\bullet \quad \text{For additional order codes NOT recommended for new designs please see the Appendix section starting on page 40} \ .$
- Cree LED maintains a tolerance of ±7% on flux and power measurements, ±0.005 on chromaticity (CCx, CCy) measurements and a tolerance of ±2 on CRI measurements. See the Measurements section (page 33).
- XP-G2 LED order codes specify only a minimum flux bin and not a maximum. Cree LED may ship reels in flux bins higher than the minimum specified by the order code without advance notice. Shipments will always adhere to the chromaticity bin restrictions specified by the order code.
- * Flux values @ 25 °C are calculated and for reference only.



ORDER CODES SUGGESTED FOR NEW DESIGNS - STANDARD (T $_{\! \scriptscriptstyle J}$ = 85 $^{\circ}\text{C}$) - CONTINUED

Chro	omaticity	Minimum Luminous Flux (lm) @ 350 mA				Order	Codes	
Kit	сст	Code	Flux (lm) @ 85 °C	Flux (lm) @25 °C*	70 CRI Typical	80 CRI Typical	80 CRI Minimum	90 CRI Minimum
		S4	164	180	XPGBWT-01-0000-00LF6			
		S3	156	171	XPGBWT-01-0000-00KF6	XPGBWT-L1-0000-00KF6	XPGBWT-H1-0000-00KF6	
F6	3750 K	S2	148	163	XPGBWT-01-0000-00JF6	XPGBWT-L1-0000-00JF6	XPGBWT-H1-0000-00JF6	
		R5	139	153	XPGBWT-01-0000-00HF6	XPGBWT-L1-0000-00HF6	XPGBWT-H1-0000-00HF6	
		R4	130	143		XPGBWT-L1-0000-00GF6	XPGBWT-H1-0000-00GF6	
		S4	164	180	XPGBWT-01-0000-00LE6			
		S3	156	171	XPGBWT-01-0000-00KE6			
E6	3500 K	S2	148	163	XPGBWT-01-0000-00JE6	XPGBWT-L1-0000-00JE6	XPGBWT-H1-0000-00JE6	
		R5	139	153	XPGBWT-01-0000-00HE6	XPGBWT-L1-0000-00HE6	XPGBWT-H1-0000-00HE6	
		R4	130	143		XPGBWT-L1-0000-00GE6	XPGBWT-H1-0000-00GE6	
	3500 K	S2	148	163		XPGBWT-L1-0000-00JZ6	XPGBWT-H1-0000-00JZ6	
Z6		R5	139	153		XPGBWT-L1-0000-00HZ6	XPGBWT-H1-0000-00HZ6	
		R4	130	143		XPGBWT-L1-0000-00GZ6	XPGBWT-H1-0000-00GZ6	
		S4	164	180	XPGBWT-01-0000-00LF7			
		S3	156	171	XPGBWT-01-0000-00KF7			
F7	3250 K	S2	148	163	XPGBWT-01-0000-00JF7	XPGBWT-L1-0000-00JF7	XPGBWT-H1-0000-00JF7	
		R5	139	153	XPGBWT-01-0000-00HF7	XPGBWT-L1-0000-00HF7	XPGBWT-H1-0000-00HF7	
		R4	130	143		XPGBWT-L1-0000-00GF7	XPGBWT-H1-0000-00GF7	
		S3	156	171	XPGBWT-01-0000-00KE7			
		S2	148	163	XPGBWT-01-0000-00JE7	XPGBWT-L1-0000-00JE7	XPGBWT-H1-0000-00JE7	
		R5	139	153	XPGBWT-01-0000-00HE7	XPGBWT-L1-0000-00HE7	XPGBWT-H1-0000-00HE7	
E7	3000 K	R4	130	143	XPGBWT-01-0000-00GE7	XPGBWT-L1-0000-00GE7	XPGBWT-H1-0000-00GE7	XPGBWT-U1-0000-00GE7
		R3	122	134		XPGBWT-L1-0000-00FE7	XPGBWT-H1-0000-00FE7	XPGBWT-U1-0000-00FE7
		R2	114	125				XPGBWT-U1-0000-00EE7
		Q5	107	118				XPGBWT-U1-0000-00DE7

- $\bullet \quad \text{For additional order codes NOT recommended for new designs please see the Appendix section starting on page 40} \ .$
- Cree LED maintains a tolerance of ±7% on flux and power measurements, ±0.005 on chromaticity (CCx, CCy) measurements and a tolerance of ±2 on CRI measurements. See the Measurements section (page 33).
- XP-G2 LED order codes specify only a minimum flux bin and not a maximum. Cree LED may ship reels in flux bins higher than the minimum specified by the order code without advance notice. Shipments will always adhere to the chromaticity bin restrictions specified by the order code.
- * Flux values @ 25 °C are calculated and for reference only.



ORDER CODES SUGGESTED FOR NEW DESIGNS - STANDARD (T $_{\! \scriptscriptstyle J}$ = 85 $^{\circ}\text{C}$) - CONTINUED

Chro	omaticity	Minimur	m Luminous I @ 350 mA	Flux (lm)		Order Codes					
Kit	сст	Code	Flux (lm) @ 85 °C	Flux (lm) @25 °C*	70 CRI Typical	80 CRI Typical	80 CRI Minimum	90 CRI Minimum			
		R5	139	153		XPGBWT-L1-0000-00HZ7	XPGBWT-H1-0000-00HZ7				
		R4	130	143		XPGBWT-L1-0000-00GZ7	XPGBWT-H1-0000-00GZ7				
Z7	3000 K	R3	122	134		XPGBWT-L1-0000-00FZ7	XPGBWT-H1-0000-00FZ7	XPGBWT-U1-0000-00FZ7			
		R2	114	125				XPGBWT-U1-0000-00EZ7			
		Q5	107	118				XPGBWT-U1-0000-00DZ7			
		R5	139	153		XPGBWT-L1-0000-00HF8	XPGBWT-H1-0000-00HF8				
		R4	130	143		XPGBWT-L1-0000-00GF8	XPGBWT-H1-0000-00GF8				
F8	2850 K	R3	122	134		XPGBWT-L1-0000-00FF8	XPGBWT-H1-0000-00FF8	XPGBWT-U1-0000-00FF8			
		R2	114	125				XPGBWT-U1-0000-00EF8			
		Q5	107	118				XPGBWT-U1-0000-00DF8			
		R5	139	153		XPGBWT-L1-0000-00HE8	XPGBWT-H1-0000-00HE8				
		R4	130	143		XPGBWT-L1-0000-00GE8	XPGBWT-H1-0000-00GE8				
E8	2700 K	R3	122	134		XPGBWT-L1-0000-00FE8	XPGBWT-H1-0000-00FE8				
EØ	2/00 K	R2	114	125				XPGBWT-U1-0000-00EE8			
		Q5	107	118				XPGBWT-U1-0000-00DE8			
		Q4	100	110				XPGBWT-U1-0000-00CE8			
		R4	130	143		XPGBWT-L1-0000-00GZ8	XPGBWT-H1-0000-00GZ8				
		R3	122	134		XPGBWT-L1-0000-00FZ8	XPGBWT-H1-0000-00FZ8				
70	07001/	R2	114	125		XPGBWT-L1-0000-00EZ8	XPGBWT-H1-0000-00EZ8				
Z8	2700 K	Q5	107	118				XPGBWT-U1-0000-00DZ8			
		Q4	100	110				XPGBWT-U1-0000-00CZ8			
		Q3	93.9	103				XPGBWT-U1-0000-00BZ8			

- $\bullet \quad \text{For additional order codes NOT recommended for new designs please see the Appendix section starting on page 40} \ .$
- Cree LED maintains a tolerance of ±7% on flux and power measurements, ±0.005 on chromaticity (CCx, CCy) measurements and a tolerance of ±2 on CRI measurements. See the Measurements section (page 33).
- XP-G2 LED order codes specify only a minimum flux bin and not a maximum. Cree LED may ship reels in flux bins higher than the minimum specified by the order code without advance notice. Shipments will always adhere to the chromaticity bin restrictions specified by the order code.
- * Flux values @ 25 °C are calculated and for reference only.



FLUX CHARACTERISTICS - BROADCAST ORDER CODES AND BINS (T_J = 85 °C)

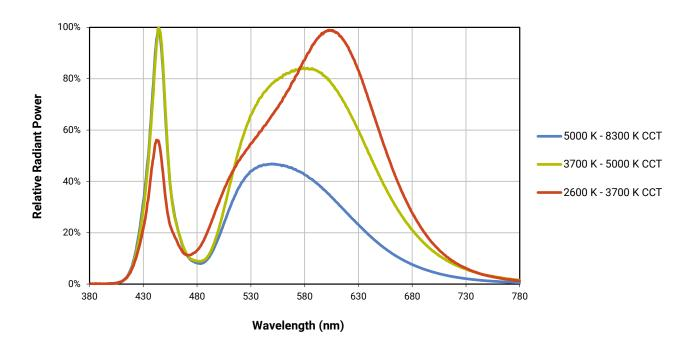
The following table provides order codes for XLamp XP-G2 Broadcast LEDs. For a complete description of the order code nomenclature, please see the Bin and Order Code Formats section (page 31). For definitions of the chromaticity kits, please see the Standard Chromaticity Kits section (page 30).

Chrom	Chromaticity Minimum Luminous Flux (lm) @ 1050 mA		Order Codes			
Kit	сст	Flux Bin	Flux (lm) @ 85 °C	Flux (lm) @ 25 °C*	90 CRI Minimum 90 TLCI Minimum	95 CRI Minimum 95 TLCI Minimum
E2	5700 K	R4	130	143	XPGBWT-U1-B001-A0GE2	
EZ	5700 K	R3	122	134		XPGBWT-Z1-B001-A0FE2

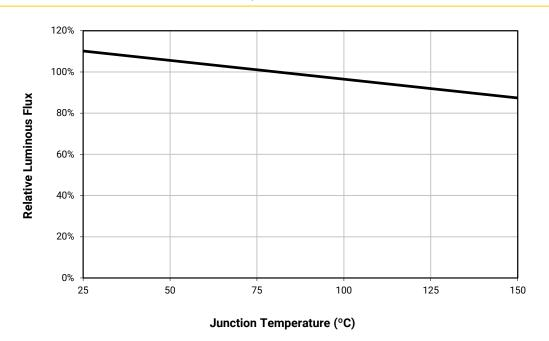
- For additional order codes NOT recommended for new designs please see the Appendix section starting on page 40.
- Cree LED maintains a tolerance of ±7% on flux and power measurements, ±0.005 on chromaticity (CCx, CCy) measurements and a tolerance of ±2 on CRI measurements. See the Measurements section (page 33).
- XP-G2 LED order codes specify only a minimum flux bin and not a maximum. Cree LED may ship reels in flux bins higher than the minimum specified by the order code without advance notice. Shipments will always adhere to the chromaticity bin restrictions specified by the order code.
- Flux values @ 25 °C are calculated and for reference only.



RELATIVE SPECTRAL POWER DISTRIBUTION

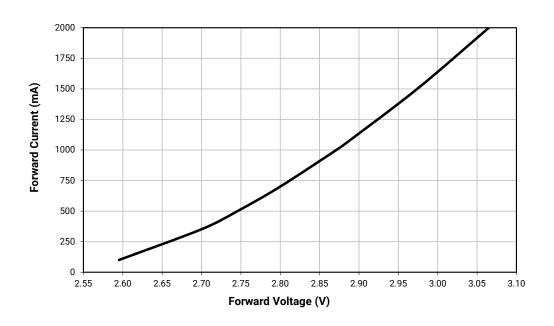


RELATIVE FLUX VS. JUNCTION TEMPERATURE ($I_F = 350 \text{ mA}$)

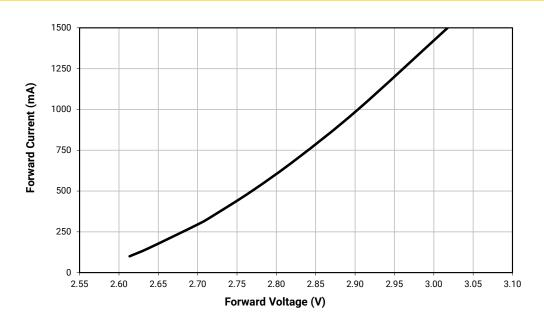




ELECTRICAL CHARACTERISTICS - HIGH EFFICACY (T_J = 85 °C)

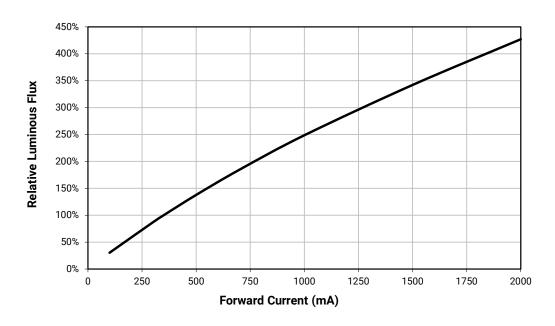


ELECTRICAL CHARACTERISTICS - STANDARD ($T_J = 85$ °C)

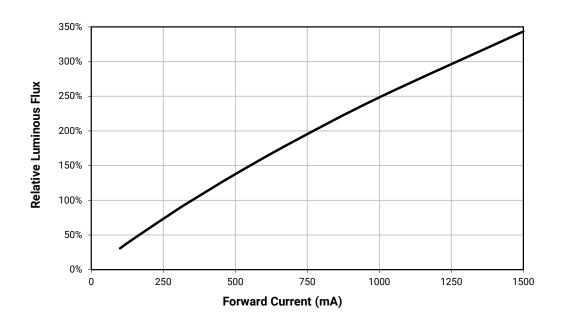




RELATIVE FLUX VS. CURRENT - HIGH EFFICACY (T_J = 85 °C)



RELATIVE FLUX VS. CURRENT - STANDARD (T $_{\rm J}$ = 85 °C)



-0.010

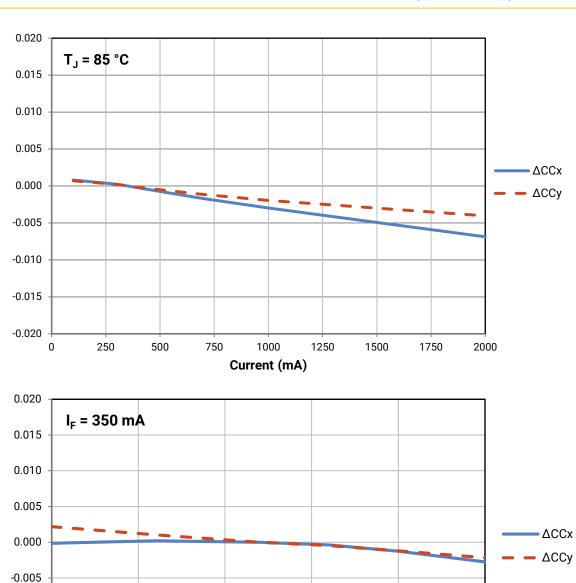
-0.015

-0.020

25



RELATIVE CHROMATICITY VS CURRENT AND TEMPERATURE - HIGH EFFICACY (WARM WHITE)



50

75

100

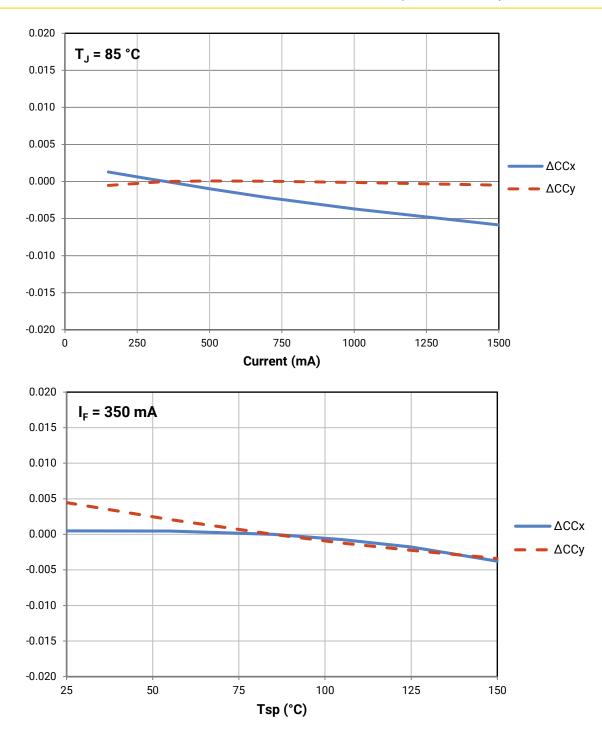
Tsp (°C)

125

150



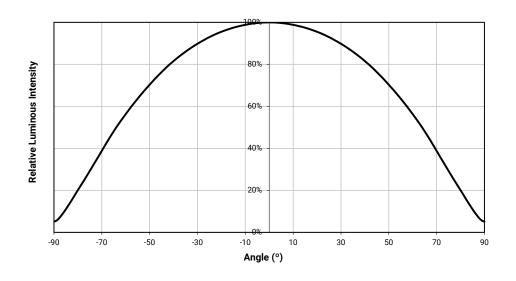
RELATIVE CHROMATICITY VS CURRENT AND TEMPERATURE - STANDARD (WARM WHITE*)



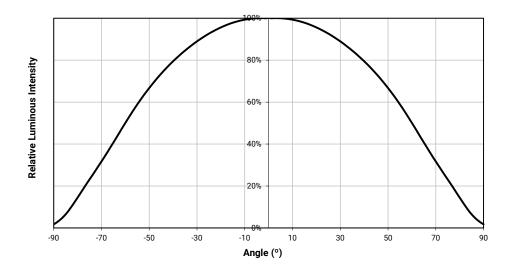
Warm White XLamp XP-G2 LEDs have a typical CRI of 80.



TYPICAL SPATIAL DISTRIBUTION - HIGH EFFICACY



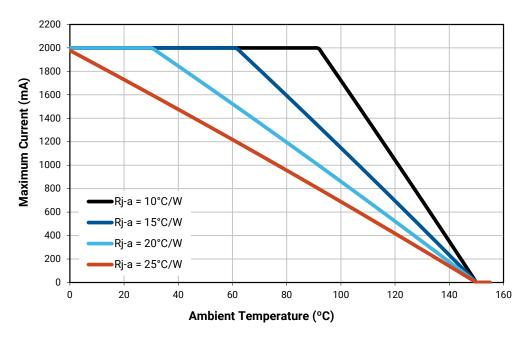
TYPICAL SPATIAL DISTRIBUTION - STANDARD



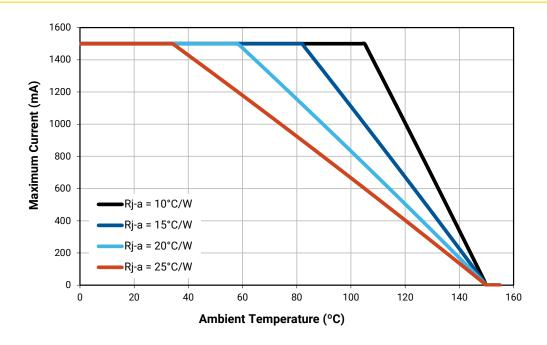


THERMAL DESIGN - HIGH EFFICACY

The maximum forward current is determined by the thermal resistance between the LED junction and ambient. It is crucial for the end product to be designed in a manner that minimizes the thermal resistance from the solder point to ambient in order to optimize lamp life and optical characteristics.



THERMAL DESIGN - STANDARD





PERFORMANCE GROUPS - LUMINOUS FLUX

XLamp XP-G2 LEDs are tested for luminous flux and placed into one of the following luminous-flux groups:

Group Code	Minimum Luminous Flux (lm) @ 350 mA	Maximum Luminous Flux (lm) @ 350 mA
P2	67.2	73.9
P3	73.9	80.6
P4	80.6	87.4
Q2	87.4	93.9
Q3	93.9	100
Q4	100	107
Q5	107	114
R2	114	122
R3	122	130
R4	130	139
R5	139	148
S2	148	156
S3	156	164
S4	164	172
S5	172	180
S6	180	188
S7	188	196



PERFORMANCE GROUPS - CHROMATICITY

Region	x	у	Region	x	у	Region	x	у	Region	x	у
	0.2950	0.2970		0.2920	0.3060		0.2984	0.3133		0.2984	0.3133
0.4	0.2920	0.3060	0.0	0.2895	0.3135	00	0.2962	0.3220	0.0	0.3048	0.3207
0A	0.2984	0.3133	0B	0.2962	0.3220	0C	0.3028	0.3304	0D	0.3068	0.3113
	0.3009	0.3042		0.2984	0.3133		0.3048	0.3207		0.3009	0.3042
	0.2980	0.2880		0.2895	0.3135		0.2962	0.3220		0.3037	0.2937
0R	0.2950	0.2970	0S	0.2870	0.3210		0.2937	0.3312	0U	0.3009	0.3042
UR	0.3009	0.3042	05	0.2937	0.3312	0T	0.3005	0.3415	00	0.3068	0.3113
	0.3037	0.2937		0.2962	0.3220		0.3028	0.3304		0.3093	0.2993
	0.3048	0.3207		0.3028	0.3304		0.3115	0.3391		0.3130	0.3290
1A	0.3130	0.3290	1B	0.3115	0.3391	1C	0.3205	0.3481	1D	0.3213	0.3373
IA	0.3144	0.3186	ID	0.3130	0.3290	10	0.3213	0.3373	10	0.3221	0.3261
	0.3068	0.3113		0.3048	0.3207		0.3130	0.3290		0.3144	0.3186
	0.3068	0.3113		0.3005	0.3415		0.3099	0.3509		0.3144	0.3186
1R	0.3144	0.3186	18	0.3099	0.3509	1T	0.3196	0.3602	1U	0.3221	0.3261
IK.	0.3161	0.3059	15	0.3115	0.3391	1T	0.3205	0.3481	10	0.3231	0.3120
	0.3093	0.2993	0.3028 0.3304	0.3304		0.3115	15 0.3391		0.3161	0.3059	
	0.3215	0.3350		0.3207	0.3462		0.3290	0.3538		0.3290	0.3417
2A	0.3290	0.3417	2B	0.3290	0.3538	2C	0.3376	0.3616	2D	0.3371	0.3490
ZA	0.3290	0.3300	ZD	0.3290	0.3417		0.3371	0.3490	20	0.3366	0.3369
	0.3222	0.3243		0.3215	0.3350		0.3290	0.3417		0.3290	0.3300
	0.3222	0.3243		0.3196	0.3602		0.3290	0.3690		0.3290	0.3300
2R	0.3290	0.3300	2S	0.3290	0.3690	2T	0.3381	0.3762	2U	0.3366	0.3369
ZR	0.3290	0.3180	23	0.3290	0.3538	21	0.3376	0.3616	20	0.3361	0.3245
	0.3231	0.3120		0.3207	0.3462		0.3290	0.3538		0.3290	0.3180
	0.3371	0.3490		0.3376	0.3616		0.3463	0.3687		0.3451	0.3554
3A	0.3451	0.3554	3B	0.3463	0.3687	3C	0.3551	0.3760	3D	0.3533	0.3620
SA	0.3440	0.3427	36	0.3451	0.3554	30	0.3533	0.3620	30	0.3515	0.3487
	0.3366	0.3369		0.3371	0.3490		0.3451	0.3554		0.3440	0.3427
	0.3366	0.3369		0.3381	0.3762						
3R	0.3440	0.3428	3S	0.3480	0.3840						
SK.	0.3429	0.3307	33	0.3463	0.3687						
	0.3361	0.3245		0.3376	0.3616						
	0.3530	0.3597		0.3548	0.3736		0.3641	0.3804		0.3615	0.3659
4.0	0.3615	0.3659	/D	0.3641	0.3804	40	0.3736	0.3874	40	0.3702	0.3722
4A	0.3590	0.3521	4B	0.3615	0.3659	4C	0.3702	0.3722	4D	0.3670	0.3578
	0.3512	0.3465		0.3530	0.3597		0.3615	0.3659		0.3590	0.3521



PERFORMANCE GROUPS - CHROMATICITY (CONTINUED)

Region	x	у									
	0.3670	0.3578		0.3686	0.3649		0.3744	0.3685		0.3726	0.3612
FA1	0.3686	0.3649	FA0	0.3702	0.3722	FA0	0.3763	0.3760	F A 4	0.3744	0.3685
5A1	0.3744	0.3685	5A2	0.3763	0.3760	5A3	0.3825	0.3798	5A4	0.3804	0.3721
	0.3726	0.3612		0.3744	0.3685		0.3804	0.3721		0.3783	0.3646
	0.3702	0.3722		0.3719	0.3797	500	0.3782	0.3837		0.3763	0.3760
ED1	0.3719	0.3797	EDO	0.3736	0.3874		0.3802	0.3916	ED4	0.3782	0.3837
5B1	0.3782	0.3837	5B2	0.3802	0.3916	5B3	0.3869	0.3958	5B4	0.3847	0.3877
	0.3763	0.3760		0.3782	0.3837		0.3847	0.3877		0.3825	0.3798
	0.3825	0.3798		0.3847	0.3877		0.3912	0.3917		0.3887	0.3836
5C1	0.3847	0.3877	5C2	0.3869	0.3958	5C3	0.3937	0.4001	5C4	0.3912	0.3917
501	0.3912	0.3917	502	0.3937	0.4001	503	0.4006	0.4044	504	0.3978	0.3958
	0.3887	0.3836		0.3912	0.3917		0.3978	0.3958		0.3950	0.3875
	0.3783	0.3646		0.3804	0.3721		0.3863	0.3758		0.3840	0.3681
5D1	0.3804	0.3721	ED2	0.3825	0.3798	5D3	0.3887	0.3836	5D4	0.3863	0.3758
ועכ	0.3863	0.3758	5D2	0.3887	0.3836	203	0.3950	0.3875	5D4	0.3924	0.3794
	0.3840	0.3681		0.3863	0.3758		0.3924	0.3794		0.3898	0.3716
	0.3889	0.3690		0.3915	0.3768	6A3	0.3981	0.3800		0.3953	0.3720
6A1	0.3915	0.3768	6.40	0.3941	0.3848		0.4010	0.3882	6A4	0.3981	0.3800
OAT	0.3981	0.3800	6A2	0.4010	0.3882		0.4080	0.3916	0A4	0.4048	0.3832
	0.3953	0.3720		0.3981	0.3800		0.4048	0.3832		0.4017	0.3751
	0.3941	0.3848		0.3968	0.3930		0.4040	0.3966		0.4010	0.3882
6B1	0.3968	0.3930	600	0.3996	0.4015	600	0.4071	0.4052	6B4	0.4040	0.3966
001	0.4040	0.3966	6B2	0.4071	0.4052	6B3	0.4146	0.4089	004	0.4113	0.4001
	0.4010	0.3882		0.4040	0.3966		0.4113	0.4001		0.4080	0.3916
	0.4080	0.3916		0.4113	0.4001		0.4186	0.4037		0.4150	0.3950
601	0.4113	0.4001	600	0.4146	0.4089	600	0.4222	0.4127	6C4	0.4186	0.4037
6C1	0.4186	0.4037	6C2	0.4222	0.4127	6C3	0.4299	0.4165	004	0.4259	0.4073
	0.4150	0.3950		0.4186	0.4037		0.4259	0.4073		0.4221	0.3984
	0.4017	0.3751		0.4048	0.3832		0.4116	0.3865		0.4082	0.3782
601	0.4048	0.3832	600	0.4080	0.3916	600	0.4150	0.3950	604	0.4116	0.3865
6D1	0.4116	0.3865	6D2	0.4150	0.3950	6D3	0.4221	0.3984	6D4	0.4183	0.3898
	0.4082	0.3782		0.4116	0.3865		0.4183	0.3898		0.4147	0.3814
	0.4147	0.3814		0.4183	0.3898		0.4242	0.3919		0.4203	0.3833
7.4.1	0.4183	0.3898	740	0.4221	0.3984	740	0.4281	0.4006	7.4.4	0.4242	0.3919
7A1	0.4242	0.3919	7A2	0.4281	0.4006	7A3	0.4342	0.4028	7A4	0.4300	0.3939
	0.4203	0.3833		0.4242	0.3919		0.4300	0.3939		0.4259	0.3853

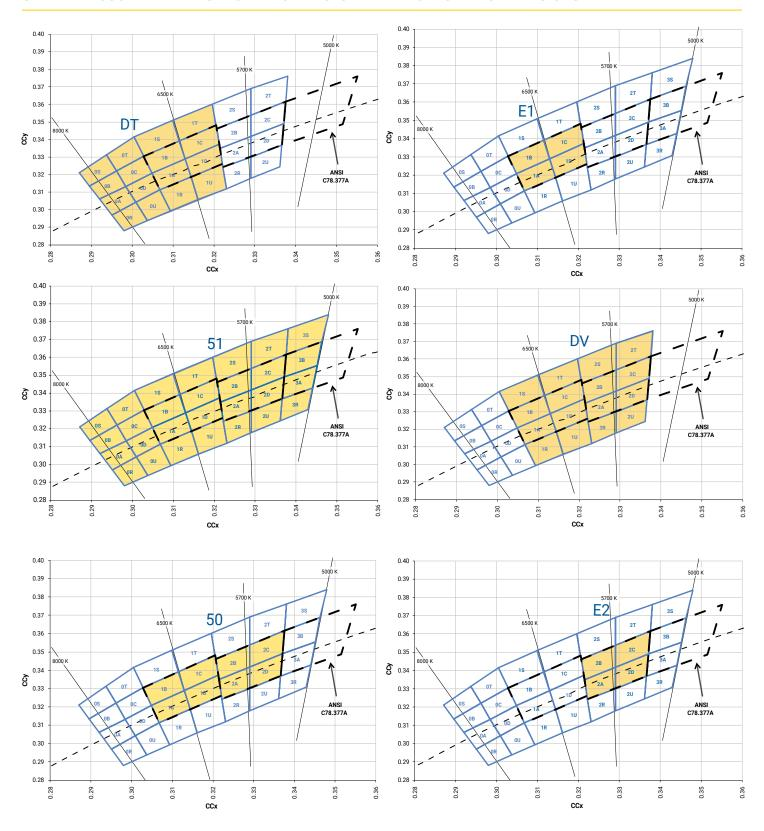


PERFORMANCE GROUPS - CHROMATICITY (CONTINUED)

Region	х	у									
	0.4221	0.3984		0.4259	0.4073		0.4322	0.4096		0.4281	0.4006
701	0.4259	0.4073	700	0.4299	0.4165	700	0.4364	0.4188	704	0.4322	0.4096
7B1	0.4322	0.4096	7B2	0.4364	0.4188	7B3	0.4430	0.4212	7B4	0.4385	0.4119
	0.4281	0.4006		0.4322	0.4096		0.4385	0.4119		0.4342	0.4028
	0.4342	0.4028		0.4385	0.4119		0.4449	0.4141		0.4403	0.4049
701	0.4385	0.4119	700	0.4430	0.4212	700	0.4496	0.4236	7C4	0.4449	0.4141
7C1	0.4449	0.4141	7C2	0.4496	0.4236	7C3	0.4562	0.4260	704	0.4513	0.4164
	0.4403	0.4049		0.4449	0.4141		0.4513	0.4164		0.4465	0.4071
	0.4259	0.3853		0.4300	0.3939		0.4359	0.3960		0.4316	0.3873
7D1	0.4300	0.3939	700	0.4342	0.4028	700	0.4403	0.4049	7D4	0.4359	0.3960
701	0.4359	0.3960	7D2	0.4403	0.4049	7D3	0.4465	0.4071	704	0.4418	0.3981
	0.4316	0.3873		0.4359	0.3960		0.4418	0.3981		0.4373	0.3893
	0.4373	0.3893		0.4418	0.3981	8A3	0.4475	0.3994		0.4428	0.3906
8A1	0.4418	0.3981	8A2	0.4465	0.4071		0.4523	0.4085	8A4	0.4475	0.3994
8A I	0.4475	0.3994	8AZ	0.4523	0.4085		0.4582	0.4099	8A4	0.4532	0.4008
	0.4428	0.3906		0.4475	0.3994		0.4532	0.4008		0.4483	0.3919
	0.4465	0.4071		0.4513	0.4164		0.4573	0.4178		0.4523	0.4085
8B1	0.4513	0.4164	8B2	0.4562	0.4260	8B3	0.4624	0.4274	8B4	0.4573	0.4178
ODI	0.4573	0.4178	0DZ	0.4624	0.4274	003	0.4687	0.4289	0D4	0.4634	0.4193
	0.4523	0.4085		0.4573	0.4178		0.4634	0.4193		0.4582	0.4099
	0.4582	0.4099		0.4634	0.4193		0.4695	0.4207		0.4641	0.4112
001	0.4634	0.4193	8C2	0.4687	0.4289	000	0.4750	0.4304	8C4	0.4695	0.4207
8C1	0.4695	0.4207	802	0.4750	0.4304	8C3	0.4813	0.4319	804	0.4756	0.4221
	0.4641	0.4112		0.4695	0.4207		0.4756	0.4221		0.4700	0.4126
	0.4483	0.3919		0.4532	0.4008		0.4589	0.4021		0.4538	0.3931
001	0.4532	0.4008	000	0.4582	0.4099	000	0.4641	0.4112	004	0.4589	0.4021
8D1	0.4589	0.4021	8D2	0.4641	0.4112	8D3	0.4700	0.4126	8D4	0.4646	0.4034
	0.4538	0.3931		0.4589	0.4021		0.4646	0.4034		0.4593	0.3944

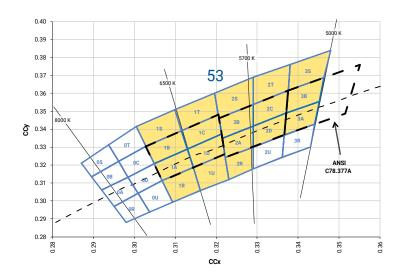


STANDARD COOL WHITE KITS PLOTTED ON ANSI STANDARD CHROMATICITY REGIONS



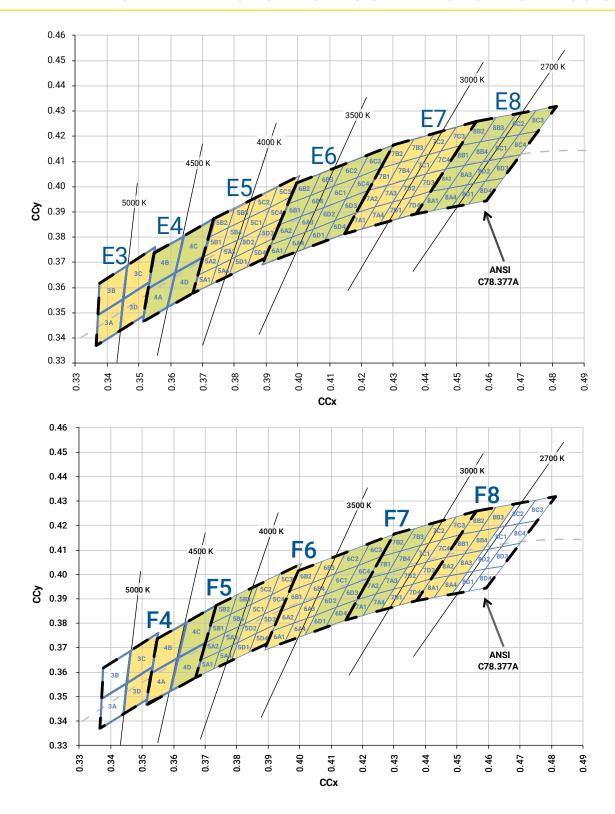


STANDARD COOL WHITE KITS PLOTTED ON ANSI STANDARD CHROMATICITY REGIONS - CONTINUED



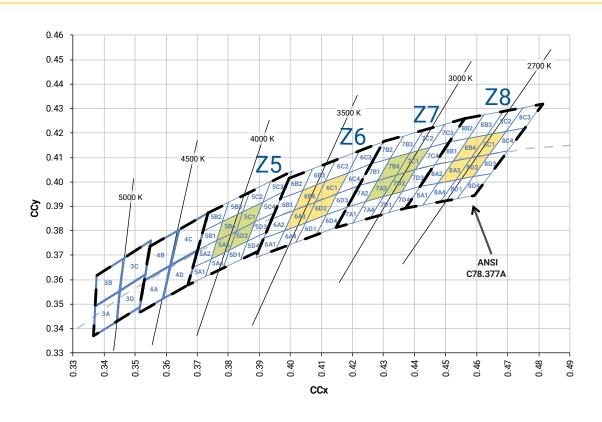


STANDARD WARM AND NEUTRAL WHITE KITS PLOTTED ON ANSI STANDARD CHROMATICITY REGIONS





STANDARD WARM AND NEUTRAL WHITE KITS PLOTTED ON ANSI STANDARD CHROMATICITY REGIONS - CONTINUED





STANDARD CHROMATICITY KITS

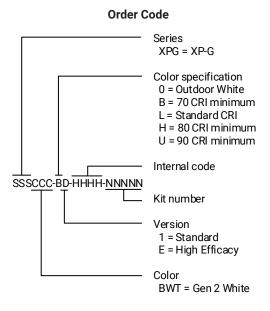
The following table provides the chromaticity bins associated with chromaticity kits.

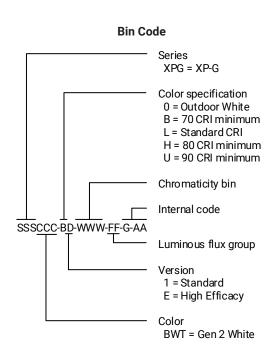
Color	ССТ	Kit	Chromaticity Bins
	7000 K	DT	0A, 0B, 0C, 0D, 0R, 0S, 0T, 0U, 1A, 1B, 1C, 1D, 1R, 1S, 1T, 1U
	6200 K	51	0A, 0B, 0C, 0D, 0R, 0S, 0T, 0U, 1A, 1B, 1C, 1D, 1R, 1S, 1T, 1U, 2A, 2B, 2C, 2D, 2R, 2S, 2T, 2U, 3A, 3B, 3R, 3S
	6000 K	53	1A, 1B, 1C, 1D, 1R, 1S, 1T, 1U, 2A, 2B, 2C, 2D, 2R, 2S, 2T, 3A, 3B, 3S
Cool White	6000 K	50	1A, 1B, 1C, 1D, 2A, 2B, 2C, 2D
	6500 K	E1	1A, 1B, 1C, 1D
	6000 K	DV	1A, 1B, 1C, 1D, 1R, 1S, 1T, 1U, 2A, 2B, 2C, 2D, 2R, 2S, 2T, 2U
	5700 K	E2	2A, 2B, 2C, 2D
	5000 K	E3	3A, 3B, 3C, 3D
	4750 K	F4	3C, 3D, 4A, 4B
Neutral	4500 K	E4	4A, 4B, 4C, 4D
White	4250 K	F5	4C, 4D, 5A1, 5A2, 5A3, 5A4, 5B1, 5B2, 5B3, 5B4
	4000 K	E5	5A1, 5A2, 5A3, 5A4, 5B1, 5B2, 5B3, 5B4, 5C1, 5C2, 5C3, 5C4, 5D1, 5D2, 5D3, 5D4
	4000 K	Z5	5A3, 5B4, 5C1, 5D2
	3750 K	F6	5C1, 5C2, 5C3, 5C4, 5D1, 5D2, 5D3, 5D4, 6A1, 6A2, 6A3, 6A4, 6B1, 6B2, 6B3, 6B4
	3500 K	E6	6A1, 6A2, 6A3, 6A4, 6B1, 6B2, 6B3, 6B4, 6C1, 6C2, 6C3, 6C4, 6D1, 6D2, 6D3, 6D4
	3500 K	Z6	6A3, 6B4, 6C1, 6D2
	3250 K	F7	6C1, 6C2, 6C3, 6C4, 6D1, 6D2, 6D3, 6D4, 7A1, 7A2, 7A3, 7A4, 7B1, 7B2, 7B3, 7B4
Warm White	3000 K	E7	7A1, 7A2, 7A3, 7A4, 7B1, 7B2, 7B3, 7B4, 7C1, 7C2, 7C3, 7C4, 7D1, 7D2, 7D3, 7D4
	3000 K	Z7	7A3, 7B4, 7C1, 7D2
	2850 K	F8	7C1, 7C2, 7C3, 7C4, 7D1, 7D2, 7D3, 7D4, 8A1, 8A2, 8A3, 8A4, 8B1, 8B2, 8B3, 8B4
	2700 K	E8	8A1, 8A2, 8A3, 8A4, 8B1, 8B2, 8B3, 8B4, 8C1, 8C2, 8C3, 8C4, 8D1, 8D2, 8D3, 8D4
	2700 K	Z8	8A3, 8B4, 8C1, 8D2



BIN AND ORDER CODE FORMATS

XP-G2 bin codes and order codes are configured in the following manner:



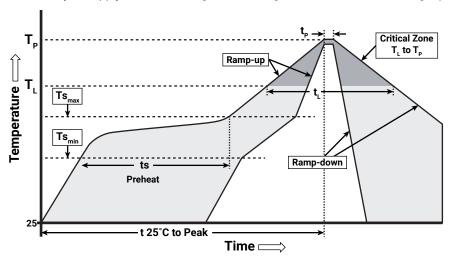




REFLOW SOLDERING CHARACTERISTICS

In testing, Cree LED has found XLamp XP-G2 LEDs to be compatible with JEDEC J-STD-020C, using the parameters listed below. As a general guideline, Cree LED recommends that users follow the recommended soldering profile provided by the manufacturer of the solder paste used, and therefore it is the lamp or luminaire manufacturer's responsibility to determine applicable soldering requirements.

Note that this general guideline may not apply to all PCB designs and configurations of reflow soldering equipment.



IPC/JEDEC J-STD-020C

Profile Feature	Lead-Free Solder
Average Ramp-Up Rate $(Ts_{max}$ to $T_p)$	1.2 °C/second
Preheat: Temperature Min (Ts _{min})	120 °C
Preheat: Temperature Max (Ts _{max})	170 °C
Preheat: Time (ts _{min} to ts _{max})	65-150 seconds
Time Maintained Above: Temperature (T _L)	217 °C
Time Maintained Above: Time (t _L)	45-90 seconds
Peak/Classification Temperature (Tp)	235 - 245 °C
Time Within 5 °C of Actual Peak Temperature (tp)	20-40 seconds
Ramp-Down Rate	1 - 6 °C/second
Time 25 °C to Peak Temperature	4 minutes max.

Note: All temperatures refer to topside of the package, measured on the package body surface.



NOTES

Measurements

The luminous flux, radiant power, chromaticity, forward voltage and CRI measurements in this document are binning specifications only and solely represent product measurements as of the date of shipment. These measurements will change over time based on a number of factors that are not within Cree LED's control and are not intended or provided as operational specifications for the products. Calculated values are provided for informational purposes only and are not intended or provided as specifications.

Pre-Release Qualification Testing

Please read the LED Reliability Overview for details of the qualification process Cree LED applies to ensure long-term reliability for XLamp LEDs and details of Cree LED's pre-release qualification testing for XLamp LEDs.

Lumen Maintenance

Cree LED now uses standardized IES LM-80-08 and TM-21-11 methods for collecting long-term data and extrapolating LED lumen maintenance. For information on the specific LM-80 data sets available for this LED, refer to the public LM-80 results document.

Please read the Long-Term Lumen Maintenance application note for more details on Cree LED's lumen maintenance testing and forecasting. Please read the Thermal Management application note for details on how thermal design, ambient temperature, and drive current affect the LED junction temperature.

Moisture Sensitivity

Cree LED recommends keeping XLamp LEDs in the provided, resealable moisture-barrier packaging (MBP) until immediately prior to soldering. Unopened MBPs that contain XLamp LEDs do not need special storage for moisture sensitivity.

Once the MBP is opened, XLamp XP-G2 LEDs may be stored as MSL 1 per JEDEC J-STD-033, meaning they have unlimited floor life in conditions of \leq 30 °C/85% relative humidity (RH). Regardless of the storage condition, Cree LED recommends sealing any unsoldered LEDs in the original MBP.

RoHS Compliance

The levels of RoHS restricted materials in this product are below the maximum concentration values (also referred to as the threshold limits) permitted for such substances, or are used in an exempted application, in accordance with EU Directive 2011/65/EC (RoHS2), as implemented January 2, 2013. RoHS Declarations for this product can be obtained from your Cree LED representative or from the Product Ecology section of the Cree LED website.

REACH Compliance

REACH substances of very high concern (SVHCs) information is available for this product. Since the European Chemical Agency (ECHA) has published notice of their intent to frequently revise the SVHC listing for the foreseeable future, please contact a Cree LED representative to insure you get the most up-to-date REACH Declaration. REACH banned substance information (REACH Article 67) is also available upon request.



NOTES - CONTINUED

UL® Recognized Component

This product meets the requirements to be considered a UL Recognized Component with Level 4 enclosure consideration. The LED package or a portion thereof has been investigated as a fire and electrical enclosure per ANSI/UL 8750.

Vision Advisory

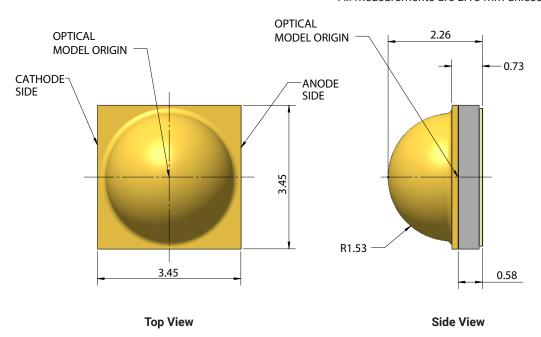
WARNING: Do not look at an exposed lamp in operation. Eye injury can result. For more information about LEDs and eye safety, please refer to the LED Eye Safety application note.

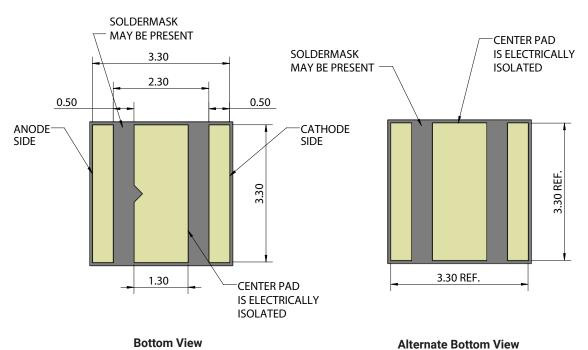


MECHANICAL DIMENSIONS ($T_A = 25$ °C)

Thermal vias, if present, are not shown on these drawings.

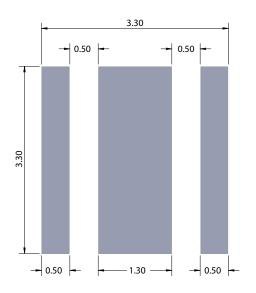
All measurements are ±.13 mm unless otherwise indicated.

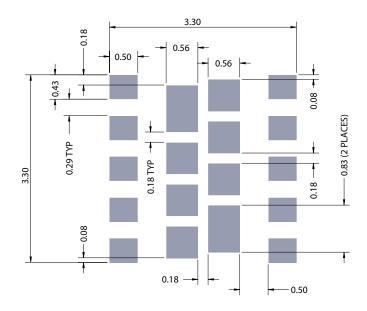






MECHANICAL DIMENSIONS (T_A = 25 °C) - CONTINUED





Recommended PCB Footprint

Recommended Stencil Openings*

- · Cree LED recommends using thermal pad kickouts to maximize component thermal performance.
- Cree LED recommends using white solder mask material to minimize system optical loss.
- * This stencil has been tested and optimized for the avoidance of voiding when using ALPHA® LUMET® P30 Maxrel solder paste. For other solder pastes, a "window pane" design for the thermal pad stencil may result in a lower voiding percentage. Contact your local Cree LED Field Applications Engineer for consultation regarding your specific application.



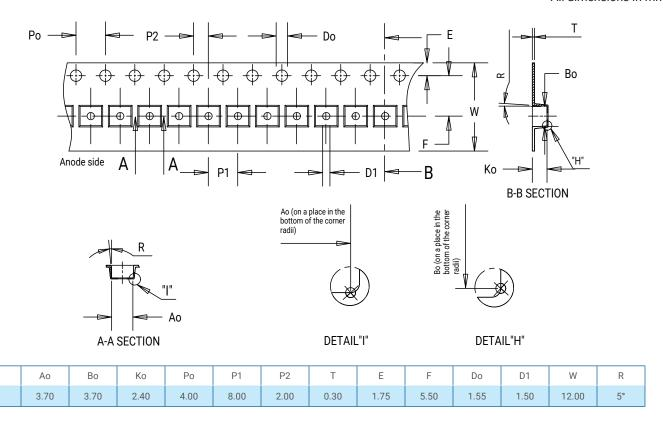
TAPE AND REEL

Item

Dim.

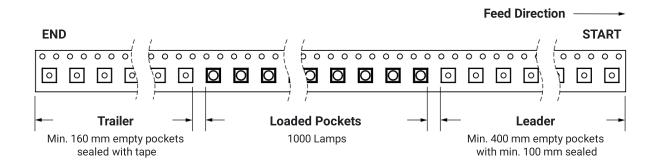
All Cree LED carrier tapes conform to EIA-481D, Automated Component Handling Systems Standard.

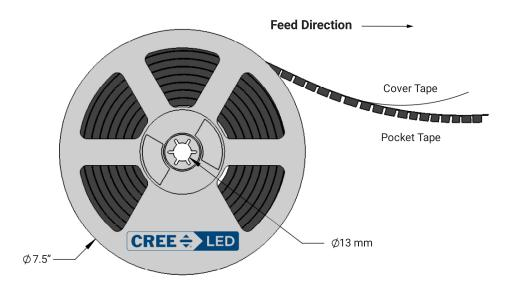
All dimensions in mm.





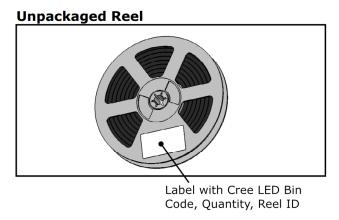
TAPE AND REEL - CONTINUED

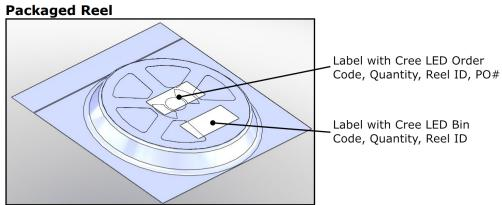


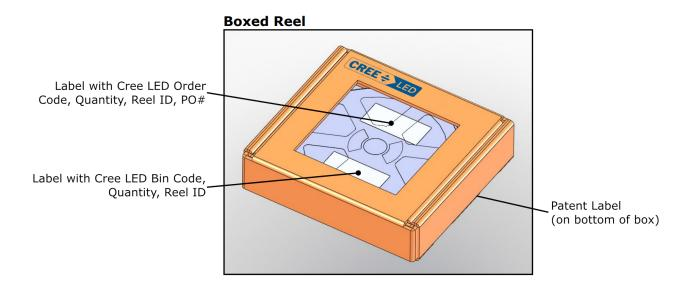




PACKAGING









APPENDIX - ORDER CODES NOT FOR NEW DESIGNS

The following order codes are active and valid order codes, but higher performance options are also available. Please see page 4 page 9 for order codes of XLamp XP-G2 LEDs that could serve as alternatives for the order codes set forth below.

XP-G2 High Efficacy, T, = 85 °C

	omaticity	Minimum Luminous Flux (lm) @ 350 mA			Order Codes	
Kit	ССТ	Code	Flux (lm)	70 CRI Minimum	80 CRI Minimum	90 CRI Minimum
DT	7000 K	S2	148	XPGBWT-BE-0000-00JDT		
DT	7000 K	R5	139		XPGBWT-HE-0000-00HDT	
F-1	6500 K	S2	148	XPGBWT-BE-0000-00JE1		
E1	E1 6500 K	R5	139		XPGBWT-HE-0000-00HE1	
E1	-1 (000)/	S2	148	XPGBWT-BE-0000-00J51		
51	6200 K	R5	139		XPGBWT-HE-0000-00H51	
DV	6000 16	S2	148	XPGBWT-BE-0000-00JDV		
DV	6000 K	R5	139		XPGBWT-HE-0000-00HDV	
50	6000 16	S2	148	XPGBWT-BE-0000-00J50		
50	6200 K	R5	139		XPGBWT-HE-0000-00H50	
F0	5700 K	S2	148	XPGBWT-BE-0000-00JE2		
E2	5700 K	R5	139		XPGBWT-HE-0000-00HE2	
	5000 K	S2	148	XPGBWT-BE-0000-00JE3		
		R5	139		XPGBWT-HE-0000-00HE3	
E3		R4	130			
		R3	122			
		R2	114			XPGBWT-UE-0000-00EE3
		S2	148	XPGBWT-BE-0000-00JF4		
		R5	139		XPGBWT-HE-0000-00HF4	
F4	4750 K	R4	130			
		R3	122			
		R2	114			XPGBWT-UE-0000-00EF4
		S2	148	XPGBWT-BE-0000-00JE4		
		R5	139		XPGBWT-HE-0000-00HE4	
E4	4500 K	R4	130			
		R3	122			
		R2	114			XPGBWT-UE-0000-00EE4
		S2	148	XPGBWT-BE-0000-00JF5		
		R5	139		XPGBWT-HE-0000-00HF5	
F5	4250 K	R4	130			
		R3	122			
		R2	114			XPGBWT-UE-0000-00EF5

Note



Chro	maticity	Lumi	nimum nous Flux @ 350 mA		Order Codes	
Kit	ССТ	Code	Flux (lm)	70 CRI Minimum	80 CRI Minimum	90 CRI Minimum
		S2	148	XPGBWT-BE-0000-00JE5		
			139		XPGBWT-HE-0000-00HE5	
E5	4000 K	R4	130			
		R3	122			
		R2	114			XPGBWT-UE-0000-00EE5
		S2	148	XPGBWT-BE-0000-00JF6		
		R5	139		XPGBWT-HE-0000-00HF6	
F6	3750 K	R4	130			
		R3	122			
		R2	114			XPGBWT-UE-0000-00EF6
		S2	148	XPGBWT-BE-0000-00JE6		
		R5	139		XPGBWT-HE-0000-00HE6	
E6	3500 K	R4	130			
		R3	122			
		R2	114			XPGBWT-UE-0000-00EF6
		S2	148	XPGBWT-BE-0000-00JF7		
F7	3250 K	R5	139	XPGBWT-BE-0000-00HF7		
		R4	130		XPGBWT-HE-0000-00GF7	
		S2	148	XPGBWT-BE-0000-00JE7		
E7	3000 K	R5	139	XPGBWT-BE-0000-00HE7		
		R4	130		XPGBWT-HE-0000-00GE7	
		S2	148	XPGBWT-BE-0000-00JF8		
		R5	139	XPGBWT-BE-0000-00HF8		
F8	2850 K	R4	130		XPGBWT-HE-0000-00GF8	
Γō	2830 K	R3	122			
		R2	114			
		Q5	107			XPGBWT-UE-0000-00DF8
		S2	148	XPGBWT-BE-0000-00JE8		
		R5	139	XPGBWT-BE-0000-00HE8		
E8	2700 K	R4	130		XPGBWT-HE-0000-00GE8	
E8	2700 K	R3	122			
		R2	114			
		Q5	107			XPGBWT-UE-0000-00DE8

Note



The following order codes are active and valid order codes, but higher performance options are also available. Please see page 10 - page 13 for order codes of XLamp XP-G2 LEDs that could serve as alternatives for the order codes set forth below.

XP-G2 Standard T₁ = 85 °C

Chro	Chromaticity		nimum nous Flux മൂ 350 mA	Order Codes		
Kit	ССТ	Code Flux (lm)		70 CRI Typical		
		R5	139	XPGBWT-L1-0000-00H51		
51	6200 K	R4	130	XPGBWT-L1-0000-00G51		
		R3	122	XPGBWT-L1-0000-00F51		
		R5	139	XPGBWT-L1-0000-00H53		
53	6000 K	R4	130	XPGBWT-L1-0000-00G53		
		R3	122	XPGBWT-L1-0000-00F53		
		R5	139	XPGBWT-L1-0000-00H50		
50	6200 K	R4	130	XPGBWT-L1-0000-00G50		
		R3	122	XPGBWT-L1-0000-00F50		
		R5	139	XPGBWT-L1-0000-00HE1		
E1	6500 K	R4	130	XPGBWT-L1-0000-00GE1		
		R3	122	XPGBWT-L1-0000-00FE1		
		R5	139	XPGBWT-L1-0000-00HE2		
E2	5700 K	R4	130	XPGBWT-L1-0000-00GE2		
		R3	122	XPGBWT-L1-0000-00FE2		

Chro	Chromaticity		nimum nous Flux @ 350 mA	Order Codes				
Kit	CCT	Code	Flux (lm)	70 CRI Typical	80 CRI Minimum			
		R5	139	XPGBWT-01-0000-00HE3				
E3	5000 K	R4	130	XPGBWT-01-0000-00GE3				
ES	3000 K	R3	122	XPGBWT-01-0000-00FE3				
		R2	114	XPGBWT-01-0000-00EE3				
		R5	139	XPGBWT-01-0000-00HF4				
F4	4750 K	R4	130	XPGBWT-01-0000-00GF4				
F4		R3	122	XPGBWT-01-0000-00FF4				
		R2	114	XPGBWT-01-0000-00EF4				
		R5	139	XPGBWT-01-0000-00HE4				
E4	4500 K	R4	130	XPGBWT-01-0000-00GE4				
£4	4500 K	R3	122	XPGBWT-01-0000-00FE4				
		R2	114	XPGBWT-01-0000-00EE4				

Note



Chro	Chromaticity		nimum nous Flux ຼີລ 350 mA	Order Codes				
Kit	ССТ	Code	Flux (lm)	70 CRI Typical	80 CRI Minimum			
		R5	139	XPGBWT-01-0000-00HF5				
F5	4250 K	R4	130	XPGBWT-01-0000-00GF5				
F5	4250 K	R3	122	XPGBWT-01-0000-00FF5				
		R2	114	XPGBWT-01-0000-00EF5				
		R5	139	XPGBWT-01-0000-00HE5				
		R4	130	XPGBWT-01-0000-00GE5				
E5	4000 K	R3	122	XPGBWT-01-0000-00FE5	XPGBWT-H1-0000-00FE5			
		R2	114	XPGBWT-01-0000-00EE5	XPGBWT-H1-0000-00EE5			
		Q5	107		XPGBWT-H1-0000-00DE5			
		R3	122		XPGBWT-H1-0000-00FZ5			
<i>Z</i> 5	4000- K	R2	114		XPGBWT-H1-0000-00EZ5			
		Q5	107		XPGBWT-H1-0000-00DZ5			

Chro	Chromaticity		imum ous Flux 350 mA	Order Codes				
Kit	ССТ	Code	Flux (lm)	70 CRI Typical	80 CRI Typical	80 CRI Minimum	90 CRI Minimum	
F6	3750 K	R4	130	XPGBWT-01-0000-00GF6				
		R3	122	XPGBWT-01-0000-00FF6	XPGBWT-L1-0000-00FF6	XPGBWT-H1-0000-00FF6		
FO		R2	114	XPGBWT-01-0000-00EF6	XPGBWT-L1-0000-00EF6	XPGBWT-H1-0000-00EF6		
		Q5	107	XPGBWT-01-0000-00DF6	XPGBWT-L1-0000-00DF6	XPGBWT-H1-0000-00DF6		
		R4	130	XPGBWT-01-0000-00GE6				
F.	3500 K	R3	122	XPGBWT-01-0000-00FE6	XPGBWT-L1-0000-00FE6	XPGBWT-H1-0000-00FE6		
E6		R2	114	XPGBWT-01-0000-00EE6	XPGBWT-L1-0000-00EE6	XPGBWT-H1-0000-00EE6		
		Q5	107	XPGBWT-01-0000-00DE6	XPGBWT-L1-0000-00DE6	XPGBWT-H1-0000-00DE6		
	3500 K	R3	122		XPGBWT-L1-0000-00FZ6	XPGBWT-H1-0000-00FZ6		
<i>Z</i> 6		R2	114		XPGBWT-L1-0000-00EZ6	XPGBWT-H1-0000-00EZ6		
		Q5	107		XPGBWT-L1-0000-00DZ6	XPGBWT-H1-0000-00DZ6		
	3250 K	R4	130	XPGBWT-01-0000-00GF7				
F7		R3	122	XPGBWT-01-0000-00FF7	XPGBWT-L1-0000-00FF7	XPGBWT-H1-0000-00FF7		
F/		R2	114	XPGBWT-01-0000-00EF7	XPGBWT-L1-0000-00EF7	XPGBWT-H1-0000-00EF7		
		Q5	107		XPGBWT-L1-0000-00DF7	XPGBWT-H1-0000-00DF7		

Note



Chromaticity		Minimum Luminous Flux (lm) @ 350 mA		Order Codes				
Kit	сст	Code	Flux (lm)	70 CRI Typical	80 CRI Typical	80 CRI Minimum	90 CRI Minimum	
	3000 K	R3	122	XPGBWT-01-0000-00FE7				
		R2	114	XPGBWT-01-0000-00EE7	XPGBWT-L1-0000-00EE7	XPGBWT-H1-0000-00EE7		
		Q5	107		XPGBWT-L1-0000-00DE7	XPGBWT-H1-0000-00DE7		
		Q4	100		XPGBWT-L1-0000-00CE7	XPGBWT-H1-0000-00CE7	XPGBWT-U1-0000-00CE7	
E7		Q3	93.9				XPGBWT-U1-0000-00BE7	
		Q2	87.4				XPGBWT-U1-0000-00AE7	
		P4	80.6				XPGBWT-U1-0000-009E7	
		P3	73.9				XPGBWT-U1-0000-008E7	
	3000 K	R2	114		XPGBWT-L1-0000-00EZ7	XPGBWT-H1-0000-00EZ7		
		Q5	107		XPGBWT-L1-0000-00DZ7	XPGBWT-H1-0000-00DZ7		
<i>Z</i> 7		Q4	100		XPGBWT-L1-0000-00CZ7	XPGBWT-H1-0000-00CZ7	XPGBWT-U1-0000-00CZ7	
		Q3	93.9				XPGBWT-U1-0000-00BZ7	
		Q2	87.4				XPGBWT-U1-0000-00AZ7	
		P4	80.6				XPGBWT-U1-0000-009Z7	
		P3	73.9				XPGBWT-U1-0000-008Z7	
	2850 K	R2	114		XPGBWT-L1-0000-00EF8	XPGBWT-H1-0000-00EF8		
		Q5	107		XPGBWT-L1-0000-00DF8	XPGBWT-H1-0000-00DF8		
		Q4	100		XPGBWT-L1-0000-00CF8	XPGBWT-H1-0000-00CF8	XPGBWT-U1-0000-00CF8	
F8		Q3	93.9		XPGBWT-L1-0000-00BF8	XPGBWT-H1-0000-00BF8	XPGBWT-U1-0000-00BF8	
70		Q2	87.4				XPGBWT-U1-0000-00AF8	
		P4	80.6				XPGBWT-U1-0000-009F8	
		P3	73.9				XPGBWT-U1-0000-008F8	
		P2	67.2				XPGBWT-U1-0000-007F8	
	2700 K	R2	114		XPGBWT-L1-0000-00EE8	XPGBWT-H1-0000-00EE8		
		Q5	107		XPGBWT-L1-0000-00DE8	XPGBWT-H1-0000-00DE8		
		Q4	100		XPGBWT-L1-0000-00CE8	XPGBWT-H1-0000-00CE8		
E8		Q3	93.9		XPGBWT-L1-0000-00BE8	XPGBWT-H1-0000-00BE8	XPGBWT-U1-0000-00BE8	
EO		Q2	87.4				XPGBWT-U1-0000-00AE8	
		P4	80.6				XPGBWT-U1-0000-009E8	
		P3	73.9				XPGBWT-U1-0000-008E8	
		P2	67.2				XPGBWT-U1-0000-007E8	
		Q5	107		XPGBWT-L1-0000-00DZ8	XPGBWT-H1-0000-00DZ8		
		Q4	100		XPGBWT-L1-0000-00CZ8	XPGBWT-H1-0000-00CZ8		
		Q3	93.9		XPGBWT-L1-0000-00BZ8	XPGBWT-H1-0000-00BZ8		
Z8	2700 K	Q2	87.4				XPGBWT-U1-0000-00AZ8	
		P4	80.6				XPGBWT-U1-0000-009Z8	
		P3	73.9				XPGBWT-U1-0000-008Z8	
		P2	67.2				XPGBWT-U1-0000-007Z8	

Note