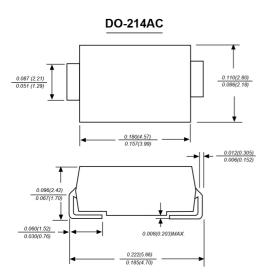


S2A THRU S2M

SURFACE MOUNT GENERAL RECTIFIER

Reverse Voltage - 50 to 1000 Volts Forward Current - 2.0 Amperes



Dimensions in inches and (millimeters)

FEATURES

- The plastic package carries Underwriters Laboratory Flammability Classification 94V-0
- ◆ For surface mounted applications
- For surface mounted applications
 Low reverse leakage
- Built-in strain relief,ideal for automated placement
- High forward surge current capability
- High temperature soldering guaranteed: 250°C/10 seconds at terminals

MECHANICAL DATA

Case: JEDEC DO-214AC molded plastic body Terminals: Solder plated, solderable per MIL-STD-750, Method 2026 Polarity: Color band denotes cathode end Mounting Position: Any Weight: 0.058 grams

MAXIMUM RATINGS AND ELECTRICAL CHARACTERISTICS

Ratings at 25° C ambient temperature unless otherwise specified. Single phase half-wave 60Hz, resistive or inductive load, for capacitive load current derate by 20%.

	SYMBOLS	S2A	S2B	S2D	S2G	S2J	S2K	S2M	UNITS
Maximum repetitive peak reverse voltage	VRRM	50	100	200	400	600	800	1000	VOLTS
Maximum RMS voltage	VRMS	35	70	140	280	420	560	700	VOLTS
Maximum DC blocking voltage	Vpc	50	100	200	400	600	800	1000	VOLTS
Maximum average forward rectified current at TL=55 C	l(AV)	2.0						Amps	
Peak forward surge current 8.3ms single half sine-wave superimposed on rated load (JEDEC Method)	İrsm	50.0							Amps
Maximum instantaneous forward voltage at 2.0A	VF	1.1						Volts	
Maximum DC reverse current Ta=25°C at rated DC blocking voltage Ta=100°C	lR	5.0 50.0						uA	
Typical junction capacitance (NOTE 1)	C¹	30.0						pF	
Typical thermal resistance (NOTE 2)	Rqja	50.0						°C/W	
Operating junction and storage temperature range	ТЈ,Тѕтс	-65 to +175							°C

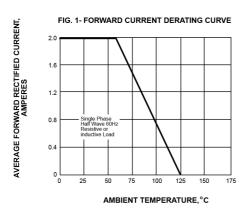
Note:1.Measured at 1MHz and applied reverse voltage of 4.0V D.C.

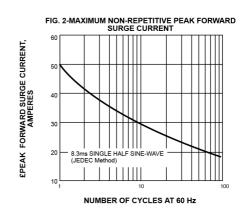
2.P.C.B. mounted with 0.2x0.2"(5.0x5.0mm) copper pad areas

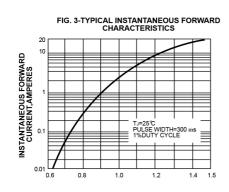
CHONGQING DABIAO ELECTRONIC TECHNOLOGY CO.,LTD.

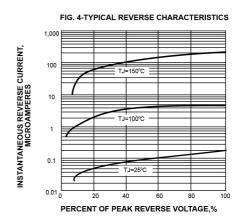


RATINGS AND CHARACTERISTIC CURVES S2A THRU S2M

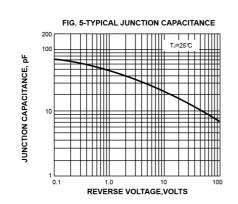


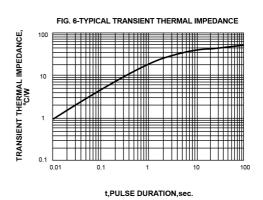






INSTANTANEOUS FORWARD VOLEAGE, VOLTS





CHONGQING DABIAO ELECTRONIC TECHNOLOGY CO.,LTD.