This document contains data proprietary to PUI Audio Inc. Any use or reproduction, in any form, without prior written permission of PUI Audio Inc. is prohibited. ©2017, PUI Audio Inc.





Data Sheet

AS08304CR-R

More than ever before, high quality audio is the determining factor that distinguishes your product from the fray. When the sound quality of your product is on the line, choose **High Fidelity** speakers from PUI Audio.

The four ohm 83mm **AS08304CR-R** speaker is designed for high fidelity audio reproduction, high power handling, and features a magnetically shielded motor to prevent stray magnetic fields—focusing the BL product on the voice coil.

Features:

- Woven glass-fiber cone and rubber surround for weather resistance
- 15W max power handling
- High-energy shielded motor design for maximum sensitivity
- Capable of over 94 dB of output at 1 meter
- Ultra-wide frequency response

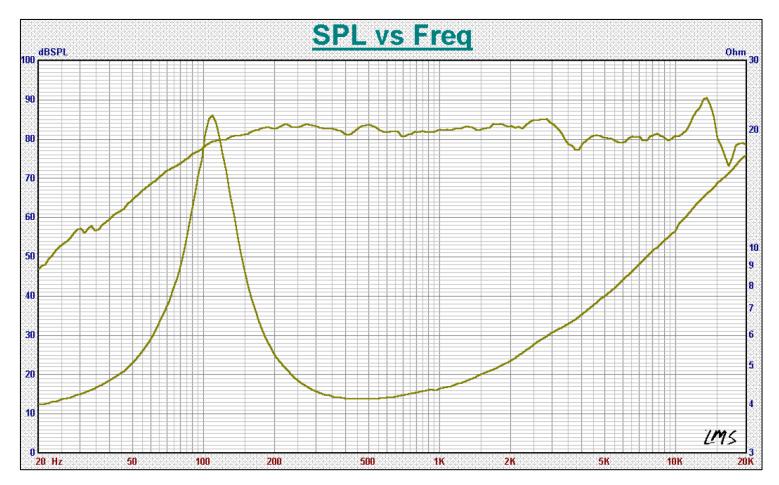
Specifications

Parameters	Values	Units
Rated Input Power	7	Watts
Max Input Power	15	Watts
Impedance	4 ± 15%	Ohms
Sensitivity (SPL @ 1W/1m)		
Average 0.5, 1.0, 2.0, 4.0 kHz	82 ± 3	dB
Resonant Frequency	109 ± 20%	Hz
Frequency Range (-10 dB)	70 ~ 20,000	Hz
Frame Material	Steel	-
Magnet Material	Dual Ferrite	-
Weight	280	Grams

Specifications (continued)

Buzz, Rattle, etc.	Should not be audible with 3.74V sine wave from 20 Hz to 20 kHz for 2.5 seconds	-
Polarity	When positive voltage is applied to the positive terminal, the diaphragm will move outward	-
Operating Temperature	-20 ~ +70	°C

Frequency and Impedance Response (IEC baffle with 2V input and microphone spaced at 1m)

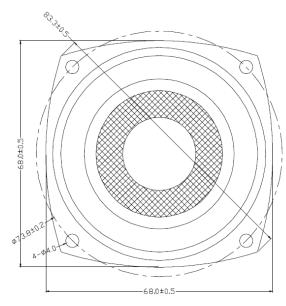


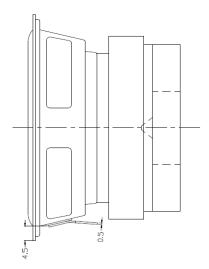
Reliability Testing

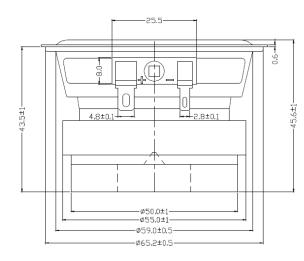
Type of Test	Test Specifications	
High Temperature Test	48 hours at +70°C ± 2°C followed by three hours in normal room temperature	
Low Temperature Test	48 hours at -20°C ± 2°C followed by three hours in normal room temperature	
Humidity Test	48 hours at +40°C ± 3°C with relative humidity at 90%~95% followed by 6 hours in normal room temperature	
Drop Test	600mm ±25mm at 60°±5°	
Load Test	5.29V white noise signal applied for 48 hours	

After each test, the speaker's SPL shall be ± 3 dB of the original SPL

Dimensions (Left terminal is positive on the bottom drawing below)







This document contains data proprietary to PUI Audio Inc. Any use or reproduction, in any form, without prior written permission of PUI Audio Inc. is prohibited. ©2017, PUI Audio Inc.

Specifications Revisions

Revision	Description	Date
-	Released from Engineering	2/10/2017

Note:

- 1. Unless otherwise specified:
 - A. All dimensions are in millimeters.
 - B. Default tolerances are ± 0.5 mm and angles are $\pm 3^{\circ}$.
- Specifications subject to change or withdrawal without notice.
- Specifications subject to change or withdra
 This part is RoHS 2011/65/EU Compliant.